Product Guide

Rates effective February 21, 2020



Interest Crediting Rates	Ascent Pro 10 Bonus
Multi-Asset (No Cap)	
BNP Paribas Multi Asset Diversified 5 Index ¹ 2-Year No Cap Point-to-Point Index Strategy (Participation Rate) 1-Year No Cap Point-to-Point Index Strategy (Participation Rate)	70% 50%
Equity (No Cap)	
Nasdaq FC Index ^{1,2} 2-Year No Cap Point-to-Point Index Strategy (Participation Rate) 1-Year No Cap Point-to-Point Index Strategy (Participation Rate)	45% 35%
Al Powered US Equity Index ¹ 2-Year No Cap Point-to-Point Index Strategy (Participation Rate) 1-Year No Cap Point-to-Point Index Strategy (Participation Rate)	55% 40%
S&P 500 Daily Risk Control 5%™ Index TR (Total Return)¹ 1-Year No Cap Point-to-Point Index Strategy (Participation Rate)	30%
Equity (Cap)	
S&P 500® 1-Year Point-to-Point Index Strategy (Cap) Bailout Cap Rate	2.25% 1.00%
Fixed	
Fixed Account with 1-Year Guarantee	0.90%
Withdrawal Charge Duration	10 years

Income Rider Rates

Annual Income Rider Charge Rate	1.00%
Option 1: Guaranteed Growth	Years 1-10: 10% Simple Interest Rate Years 11-20: 5% Simple Interest Rate
Option 2: Guaranteed Growth, Plus Interest Credits	Years 1-10: 7% Simple Interest Rate Years 11-20: 4% Simple Interest Rate 200% Stacking Percentage

¹Because the index applies a volatility control mechanism, the range of both the positive and negative performance of the index is limited.

This material is provided by Athene Annuity and Life Company (61689) headquartered in West Des Moines, Iowa, which issues annuities in 49 states (excluding NY) and D.C., and Athene Annuity & Life Assurance Company of New York (68039) headquartered in Pearl River, New York, which issues annuities in New York. Products not available in all states.

65220 (02/21/20)

²The Index features a performance control mechanism that limits its maximum growth potential within any given month. Consumers may therefore forego part of the growth of the Index if it rises beyond this limit within a month.

FL (ages 65-80) For States: AL, AR, AZ, CO, DC, For states: AK, CT, DE, HI, MN, FL (ages 35-64), GA, IA, ID, IL, NJ, NV, OH, OK, OR, PA, SC, TX, IN, KŠ, KY, LA, MA, MD, ME, UT, WA MI, MO, MS, MT, NC, ND, NE, NH, NM, RI, SD, TN, VA, VT, WI, **Base Product** WV, WY Ownership **IRA:** Must be single ownership, but joint payout is available for spouses. **Nonqualified:** Owner and Annuitant must be the same person. Joint ownership is available, but must also be Joint Annuitants and must be spouses. Contract can have a non-natural owner. Minimum: \$10,000 (\$5,000 in AK, CT, HI, MN, NJ, OR, PA, TX, UT and WA); Premiums (Single premium only) Maximum: \$1,000,000 **Premium Bonus** 3% 3% 3% **Premium Bonus Vesting** Contract Yr Vesting % Contract Yr Vesting % Contract Yr Vesting % Schedule¹ 0% 0% 0% 1 1 1 2 0% 2 2 10% 0% 3 0% 3 20% 3 0% 4 0% 4 30% 4 0% 5 5 5 0% 40% 0% 6 0% 6 6 50% 0% 7 20% 7 60% 7 20% 8 8 40% 8 70% 40% 9 9 80% 9 60% 60% 10 80% 10 90% 10 80% 11+ 100% 100% 100% 11+ 11+ Withdrawal Charge Contract Yr Charge % Contract Yr **Contract Yr** Charge % Charge % Rate Schedule² 12% 8.3% 10% 2 2 2 12% 8.0% 10% 3 12% 3 7.1% 3 10% 4 11% 4 6.2% 4 10% 5 10% 5 5 9% 5.3% 6 9% 6 4.4% 6 8% 8% 7 3.5% 7 7% 8 7% 8 2.6% 8 6% 9 6% 9 1.6% 9 5% 10 4% 10 0.9% 10 4% 11+ 0% 11+ 0.0% 11+ 0% Free Withdrawal 10% of Accumulated Value per year. Withdrawals may be subject to federal and state Schedule income tax and, except under certain circumstances, will be subject to an IRS penalty if taken prior to age 59½.

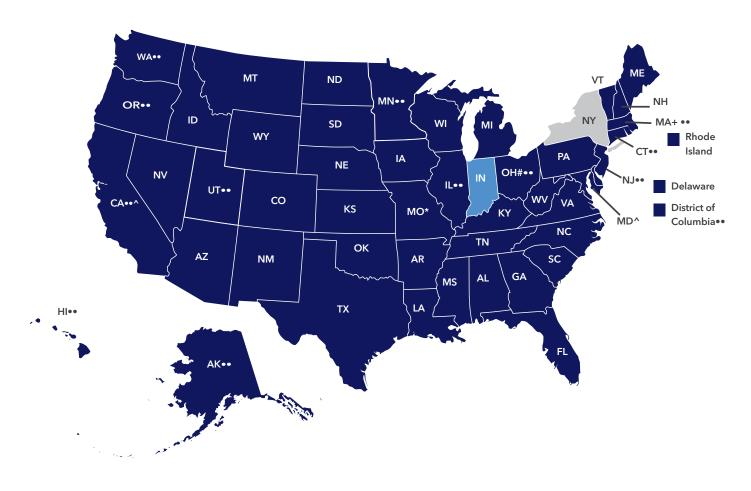
¹Ascent Pro 10 Bonus Premium Bonus Vesting Schedule in CA: 10%, 20%, 30%, 40%, 50%, 60%, 70%, 80%, 90%, 100%

² Ascent Pro 10 Bonus Withdrawal Charge Schedule in CA: 8.3%, 7.8%, 6.7%, 5.6%, 4.5%, 3.4%, 2.3%, 1.2%, 0.1%, 0%

Terminal Illness Waiver	You can withdraw up to 100% of your annuity's Accumulated Value if the Annuitant is diagnosed with a Terminal Illness that is expected to result in death within one-year and you meet the eligibility requirements. This waiver is available after your first Contract Anniversary. You may not be diagnosed during the first Contract Year. Additional limitations, state variations and exclusions may apply. Please see the Certificate of Disclosure for more information.
Confinement Waiver	After the first Contract Year, you can withdraw up to 100% of your annuity's Accumulated Value if the Annuitant is confined to a Qualified Care facility for at least 60 consecutive days and meets the eligibility requirements. Confinement must begin after the first contract year. Additional limitations, state variations and exclusions may apply. Please see the Certificate of Disclosure for more information.
Minimum Interest Credit	If at the end of your withdrawal charge period, the total interest credited to your Accumulated Value is less than the Minimum Interest Credit, you will automatically receive a one-time interest credit equal to the difference. The Minimum Interest Credit is based upon a percentage of your Initial Premium less withdrawals and charges. Not available in all states.
Bailout Feature	If Athene lowers the declared 1-Year Point-to-Point Index Strategy Annual Cap Rate below the Bailout Cap Rate, you'll have full access to your annuity's Accumulated Value – free of any charges for up to 30 days after the Contract Anniversary in which the Bailout Cap Rate was pierced. After the 30-day Bailout Window, all charges may apply.
Market Value Adjustment (MVA)	Applied to the portion of the withdrawal or surrender that exceeds the Free Withdrawal amount during the Withdrawal Charge period. Additional limitations, variations and exclusions may apply. Please see the Certificate of Disclosure or Understanding the MVA guide for more information.
Death Benefit	Greater of (i) Accumulated Value or (ii) the Minimum Guaranteed Contract Value.

Income Rider	Ascent Income Rider
Crediting Options	Option 1: Guaranteed Growth or Option 2: Guaranteed Growth, Plus Interest Credits
Income Base	The Initial Income Base is equal to the Initial Premium plus Income Base bonus. On each Contract Anniversary, an interest credit will be calculated based on the Premium minus Withdrawals multiplied by an Income Base Guaranteed Simple Interest Rate. Withdrawals will reduce the Income Base. The Income Base cannot be withdrawn in a lump sum. The Income Base is used to determine rider benefits only. It does not have a cash value or a surrender value.
Income Base Bonus	Option 1: 20%
	Option 2: 15%
Annual Income Rider Charge Rate	1% of the rider's Income Base and applies for the full contract term. The Rider Charge is deducted monthly from your annuity's Accumulated Value and Minimum Guaranteed Contract Value. Rider Charges are not deducted from the MGCV in certain states.
Minimum Attained Age for Lifetime Income Withdrawal Benefits	50
Income Payout Options Available	Level Income, Inflation-Adjusted Income or Earnings-Indexed Income

Enhanced Income Benefit Availability and Qualification	To qualify for the Enhanced Income Benefit, after a one year waiting period, the persons for whom Lifetime Income Withdrawals are based must be confined to a Qualified Care Facility for 180 out of the last 250 Days. If qualifications are met, the Lifetime Income Withdrawal amount will be doubled. The Enhanced Benefit Limit Period is 60 months as long as the eligibility requirements are met and the Accumulated Value is greater than zero. Not available in all states.
Income Rider Termination Waiting Period	After 10th Contract Year



State Availability



- * No MVA in MO
- + Base Confinement Waiver is not available in MA
- •• Enhanced Income Benefit on the Income Riders not available in AK, CA, CT, DC, HI, IL, MA, MN, NJ, OH, OR, PA, UT, WA
- # Minimum Interest Credit is not available in OH
- ^ No Confinement or Terminal Illness Waivers in CA

its affiliates ("SPDJI") and have been licensed for use by Athene Annuity and Life Company. Standard & Poor's® and S&P® are registered trademarks of Standard & Poor's Financial Services LLC, a division of S&P Global ("S&P"); Dow Jones® is a registered trademark of Dow Jones Trademark Holdings LLC ("Dow Jones"); and these trademarks have been licensed for use by SPDJI and sublicensed for certain purposes by Athene Annuity and Life Company. It is not possible to invest directly in an index. Athene Annuity and Life Company's Products are not sponsored, endorsed, sold or promoted by SPDJI, Dow Jones, S&P, any of their respective affiliates (collectively, "S&P Dow Jones Indices"). S&P Dow Jones Indices do not make any representation or warranty, express or implied, to the owners of the Athene Annuity and Life Company's Products or any member of the public regarding the advisability of investing in securities generally or in Athene Annuity and Life Company's Products particularly or the ability of the S&P 500® and S&P Daily Risk Control 5%™ Index TR (Total Return) to track general market performance. Past performance of an index is not an indication or quarantee of future results. S&P Dow Jones Indices only relationship to Athene Annuity and Life Company with respect to the S&P 500® is the licensing of the Index and certain trademarks, service marks and/or trade names of S&P Dow Jones Indices and/or its licensors. The S&P 500® and S&P Daily Risk Control 5%™ Index TR (Total Return) are determined, composed and calculated by S&P Dow Jones Indices without regard to Athene Annuity and Life Company or the Athene Annuity and Life Company's Products. S&P Dow Jones Indices have no obligation to take the needs of Athene Annuity and Life Company or the owners of Athene Annuity and Life Company's Products into consideration in determining, composing or calculating the S&P 500® and S&P Daily Risk Control 5%™ Index TR (Total Return). S&P Dow Jones Indices are not responsible for and have not participated in the determination of the prices, and amount of Athene Annuity and Life Company's Products or the timing of the issuance or sale of Athene Annuity and Life Company's Products or in the determination or calculation of the equation by which Athene Annuity and Life Company's Products is to be converted into cash, surrendered or redeemed, as the case may be. S&P Dow Jones Indices has no obligation or liability in connection with the administration, marketing or trading of Athene Annuity and Life Company's Products. There is no assurance that investment products based on the S&P 500® and S&P Daily Risk Control 5%™ Index TR (Total Return) will accurately track index performance or provide positive investment returns. S&P Dow Jones Indices LLC is not an investment or tax advisor. A tax advisor should be consulted to evaluate the impact of any tax-exempt securities on portfolios and the tax consequences of making any particular investment decision. Inclusion of a security within an index is not a recommendation by S&P Dow Jones Indices to buy, sell, or hold such security, nor is it considered to be investment advice. NEITHER S&P DOW JONES INDICES NOR THIRD PARTY LICENSOR GUARANTEES THE ADEQUACY, ACCURACY, TIMELINESS AND/OR THE COMPLETENESS OF THE S&P 500® AND S&P DAILY RISK CONTROL 5[™] INDEX TR (TOTAL RETURN) OR ANY DATA RELATED THERETO OR ANY COMMUNICATION, INCLUDING BUT NOT LIMITED TO, ORAL OR WRITTEN COMMUNICATION (INCLUDING ELECTRONIC COMMUNICATIONS) WITH RESPECT THERETO. S&P DOW JONES INDICES SHALL NOT BE SUBJECT TO ANY DAMAGES OR LIABILITY FOR ANY ERRORS, OMISSIONS, OR DELAYS THEREIN. S&P DOW JONES INDICES MAKES NO EXPRESS OR IMPLIED WARRANTIES, AND EXPRESSLY DISCLAIMS ALL WARRANTIES, OF MERCHANTABILITY OR FITNESS FOR A PARTICULAR PURPOSE OR USE OR AS TO RESULTS TO BE OBTAINED BY ATHENE ANNUITY AND LIFE COMPANY, OWNERS OF THE ATHENE ANNUITY AND LIFE COMPANY'S PRODUCTS, OR ANY OTHER PERSON OR ENTITY FROM THE USE OF THE S&P 500® AND S&P DAILY RISK CONTROL 5%TM INDEX TR (TOTAL RETURN) OR WITH RESPECT TO ANY DATA RELATED THERETO. WITHOUT LIMITING ANY OF THE FOREGOING, IN NO EVENT WHATSOEVER SHALL S&P DOW JONES INDICES BE LIABLE FOR ANY INDIRECT, SPECIAL, INCIDENTAL, PUNITIVE, OR CONSEQUENTIAL DAMAGES INCLUDING BUT NOT LIMITED TO, LOSS OF PROFITS, TRADING LOSSES, LOST TIME OR GOODWILL, EVEN IF THEY HAVE BEEN ADVISED OF THE POSSIBILITY OF SUCH DAMAGES, WHETHER IN CONTRACT, TORT, STRICT LIABILITY, OR OTHERWISE. THERE ARE NO THIRD PARTY BENEFICIARIES OF ANY AGREEMENTS OR ARRANGEMENTS BETWEEN S&P DOW JONES INDICES AND ATHENE ANNUITY AND LIFE COMPANY, OTHER THAN THE LICENSORS OF S&P DOW JONES INDICES.

S&P 500® • The "S&P 500® and S&P Daily Risk Control 5%™ Index TR (Total Return)" are products of S&P Dow Jones Indices LLC, a division of S&P Global, or

Nasdaq FC Index • "Athene Annuity and Life Company's Product ("Product") is not sponsored, endorsed, sold or promoted by BofA Securities, Inc. or its affiliates ("BofAS"). BofAS has not passed on the legality or suitability of, or the accuracy or adequacy of descriptions and disclosures relating to, the Product, nor makes any representation or warranty, express or implied, to the owners of the Product or any member of the public regarding the Product or the advisability of purchasing the Product, particularly the ability of the NASDAQ FC Index ("Index") to track performance of any market or strategy. BofAS's only relationship to Athene Annuity and Life Company ("Licensee") is the licensing of certain trademarks and trade names and the Index or components thereof. The Index is determined, composed and calculated by BofAS without regard to the Licensee or the Product or its holders. BofAS has no obligation to take the needs of the Licensee or the holders of the Product into consideration in determining, composing or calculating the Index. BofAS is not responsible for and has not participated in the determination of the timing of, prices of, or quantities of the Product to be issued or in the determination or calculation of the equation by which the Product is to be priced, sold, or purchased, or redeemed. BofAS has no obligation or liability in connection with the administration or marketing of the Product.

BOFAS DOES NOT GUARANTEE THE ACCURACY AND/OR THE COMPLETENESS OF THE INDEX OR ANY DATA INCLUDED THEREIN AND BOFAS SHALL HAVE NO LIABILITY FOR ANY ERRORS, OMISSIONS, UNAVAILABILITY, OR INTERRUPTIONS THEREIN. BOFAS MAKES NO WARRANTY, EXPRESS OR IMPLIED, AS TO RESULTS TO BE OBTAINED BY LICENSEE, HOLDERS OF THE PRODUCT OR ANY OTHER PERSON OR ENTITY FROM THE USE OF THE INDEX OR ANY DATA INCLUDED THEREIN. BOFAS MAKES NO EXPRESS OR IMPLIED WARRANTIES AND EXPRESSLY DISCLAIMS ALL WARRANTIES OF MERCHANTABILITY OR FITNESS FOR A PARTICULAR PURPOSE OR USE, WITH RESPECT TO THE INDEX OR ANY DATA INCLUDED THEREIN. WITHOUT LIMITING ANY OF THE FOREGOING, IN NO EVENT SHALL BOFAS HAVE ANY LIABILITY FOR ANY SPECIAL, PUNITIVE, INDIRECT, INCIDENTAL, CONSEQUENTIAL DAMAGES, OR LOST PROFITS, EVEN IF NOTIFIED OF THE POSSIBILITY OF SUCH DAMAGES.

The Product is not sponsored, endorsed, sold or promoted by Nasdaq, Inc. or its affiliates (Nasdaq, with its affiliates, are referred to as the "Corporations"). The Corporations have not passed on the legality or suitability of, or the accuracy or adequacy of descriptions and disclosures relating to, the Product. The Corporations make no representation or warranty, express or implied to the owners of the Product or any member of the public regarding the advisability of investing in securities generally or in the Product particularly, or the ability of the NASDAQ-100 Index and NASDAQ FC Index to track general stock market performance. The Corporations' only relationship to BofA Securities, Inc. ("BofAS") is in the licensing of Nasdaq® and certain trade names of the Corporations and the use of the NASDAQ-100 Index which is determined, composed and calculated by Nasdaq without regard to BofAS or the Product. Nasdaq has no obligation to take the needs of BofAS or the owners of the Product into consideration in determining, composing or calculating the NASDAQ-100 Index. The Corporations are not responsible for and have not participated in the determination of the timing of, prices at, or quantities of the Product to be issued or in the determination or calculation of the equation by which the Product is to be converted into cash. The Corporations have no liability in connection with the administration, marketing or trading of the Product.

THE CORPORATIONS DO NOT GUARANTEE THE ACCURACY AND/OR UNINTERRUPTED CALCULATION OF THE NASDAQ-100 INDEX OR ANY DATA INCLUDED THEREIN. THE CORPORATIONS MAKE NO WARRANTY, EXPRESS OR IMPLIED, AS TO RESULTS TO BE OBTAINED BY BOFAS, OWNERS OF THE PRODUCT, OR ANY OTHER PERSON OR ENTITY FROM THE USE OF THE NASDAQ-100 INDEX AND NASDAQ FC INDEX OR ANY DATA INCLUDED THEREIN. THE CORPORATIONS MAKE NO EXPRESS OR IMPLIED WARRANTIES, AND EXPRESSLY DISCLAIM ALL WARRANTIES OF MERCHANTABILITY OR FITNESS FOR A PARTICULAR PURPOSE OR USE WITH RESPECT TO THE NASDAQ-100 INDEX AND NASDAQ FC INDEX OR ANY DATA INCLUDED THEREIN. WITHOUT LIMITING ANY OF THE FOREGOING, IN NO EVENT SHALL THE CORPORATIONS HAVE ANY LIABILITY FOR ANY LOST PROFITS OR SPECIAL, INCIDENTAL, PUNITIVE, INDIRECT, OR CONSEQUENTIAL DAMAGES, EVEN IF NOTIFIED OF THE POSSIBILITY OF SUCH DAMAGES.

BNP Paribas Multi Asset Diversified 5 Index • The BNP Paribas Multi Asset Diversified 5 Index (the "BNPP MAD 5 Index") is the exclusive property of BNP Paribas or one of its affiliates (BNP Paribas and its affiliates are hereinafter called "BNPP") and is determined, composed and calculated by BNPP. "BNPP", "BNPP Paribas", "BNPP MAD 5 Index" and "BNP Paribas Multi Asset Diversified 5 Index" (collectively, the "BNPP Marks") are trademarks or service marks of BNPP and have been licensed by Athene Annuity and Life Company (the "Company") for use in a fixed indexed annuity offered by the Company. The fixed indexed annuity is not, in whole or in part, sponsored, structured, priced, endorsed, offered, sold, issued or promoted by BNPP or any of its affiliates, or any third party licensor of information to BNPP. BNPP's only relationship to the Company is the licensing of the BNPP MAD 5 Index and BNPP Marks for certain purposes. BNPP shall not have any liability with respect to a fixed indexed annuity in which an interest crediting option is based on the BNPP MAD 5 Index, and is not liable for any loss relating to the fixed indexed annuity, whether arising directly or indirectly from the use of the BNPP MAD 5 Index, its methodology, any BNPP Mark or otherwise.

In calculating the level of the BNPP MAD 5 Index, BNPP deducts a servicing cost of 0.50% per annum, calculated on a daily basis. In addition, the BNPP MAD 5 Index methodology embeds certain costs which cover among other things, rebalancing and replication costs. Such costs may vary over time with market conditions. These costs reduce the potential positive change in the BNPP MAD 5 Index and thus the amount of interest that will be credited to the fixed indexed annuity that includes the BNPP MAD 5 Index.

Al Powered US Equity Index • "The Al Powered US Equity Index (the "AiPEX Index") is the exclusive property of EquBot Inc. ("EquBot") and administered, calculated, and published by Solactive AG. EquBot, AiPEX, and "Al Powered US Equity Index" (collectively, the "AiPEX Marks") are trademarks or service marks of EquBot and have been licensed by HSBC and sub-licensed by Athene Annuity and Life Company (the "Company") for use in a fixed indexed annuity offered by the Company. The fixed indexed annuity is not, in whole or in part, sponsored, structured, priced, endorsed, offered, sold, issued or promoted by EquBot or HSBC or any of their affiliates. EquBot and HSBC's only relationship to the Company is the licensing of the AiPEX Index and AiPEX Marks for certain purposes. EquBot and HSBC shall not have any liability with respect to a fixed indexed annuity in which an interest crediting option is based on the AiPEX Index and are not liable for any loss relating to the fixed indexed annuity, whether arising directly or indirectly from the use of the AiPEX Index, its methodology, any AiPEX Mark or otherwise. Neither EquBot nor HSBC has any obligation to take into consideration any of the needs of the Company or any of the owners, annuitants or beneficiaries of the fixed indexed annuity, in designing, calculating, administering or licensing the AiPEX Index.

NEITHER EQUBOT, HSBC, SOLACTIVE AG, OR THEIR SUPPLIERS GUARANTEES THE ACCURACY, ADEQUACY, TIMELINESS, COMPLETENESS OR AVAILABILITY OF THE AIPEX INDEX OR ANY COMPONENT THEREOF OR DATA INCLUDED THEREIN, OR THAT NO ERROR, OMISSION, DELAY OR INTERRUPTION WILL EXIST THEREIN. NEITHER HSBC NOR EQUBOT OR THEIR SUPPLIERS, MAKES ANY REPRESENTATION OR WARRANTY, AND EACH OF HSBC AND EQUBOT AND THEIR SUPPLIERS EXPRESSLY DISCLAIMS ALL REPRESENTATIONS AND WARRANTIES, EXPRESS OR IMPLIED, INCLUDING, WITHOUT LIMITATION, THOSE REGARDING (I) MERCHANTABILITY OR FITNESS FOR A PARTICULAR PURPOSE OR USE, OR (II) THE ADVISABILITY OF ANY PERSON INVESTING IN THE FIXED INDEXED ANNUITY.

No purchaser, seller or holder of the fixed indexed annuity, or any other person or entity, should use or refer to any AiPEX Mark or other EquBot trade name to sponsor, endorse, market or promote the fixed indexed annuity without a license from EquBot and HSBC. Under no circumstances may any person or entity claim any affiliation or association with EquBot or HSBC without the prior written permission of EquBot or HSBC.

In calculating the performance of the AiPEX Index, EquBot deducts a servicing cost of 0.50% per annum, calculated on a daily basis. Such costs may vary over time with market conditions. These costs reduce the potential positive change in the AiPEX Index and thus the amount of interest that will be credited to the fixed indexed annuity option based on the AiPEX Index.

The volatility control applied by EquBot may reduce the potential positive or negative change in the AiPEX Index and thus the amount of interest that will be credited to the fixed indexed annuity option that is based on the AiPEX Index.

Nothing provided herein should be construed as HSBC or EquBot or their suppliers providing tax, legal, or investment advice nor is HSBC or its suppliers recommending engaging in any investment strategy or transaction.

Athene Ascent Pro 10 Bonus [GEN10 (04/14)] and Athene Ascent Income Rider [IR1 (09/15), IR2 (09/15)] or state variations are issued by Athene Annuity and Life Company, West Des Moines, IA. Product features, limitations and availability vary; see the Certificate of Disclosure for details. Products not available in all states.

Guarantees provided by annuities are subject to the financial strength of the issuing insurance company.

This material is a general description intended for general public use. Athene Annuity and Life Company (61689), headquartered in West Des Moines, Iowa, and issuing annuities in 49 states (excluding NY) and D.C., and Athene Annuity & Life Assurance Company of New York (68039), headquartered in Pearl River, New York, and issuing annuities in New York, are not undertaking to provide investment advice for any individual or in any individual situation, and therefore nothing in this should be read as investment advice. Please reach out to your financial professional if you have any guestions about Athene products or their features.

The term "financial professional" is not intended to imply engagement in an advisory business with compensation unrelated to sales. Financial professionals will be paid a commission on the sale of an Athene annuity.

ATHENE ANNUITIES ARE PRODUCTS OF THE INSURANCE INDUSTRY AND NOT GUARANTEED BY ANY BANK NOR INSURED BY FDIC OR NCUA/NCUSIF. MAY LOSE VALUE. NO BANK/CREDIT UNION GUARANTEE. NOT A DEPOSIT. NOT INSURED BY ANY FEDERAL GOVERNMENT AGENCY. MAY ONLY BE OFFERED BY A LICENSED INSURANCE AGENT.

This insert must be accompanied by the applicable product brochure and Certificate of Disclosure which provide more detailed product information including all charges or limitations as well as definitions of capitalized terms.

65220 (02/21/20)

Product Guide

Rates effective February 3, 2020



	Athene Performance Elite 7		
Interest Crediting Rates	Base	Plus	
Premium Bonus (Most States)	N/A	6%	
Premium Bonus (AK, CA, CT, DE, HI, IL, IN, MD, MN, MO, NJ, NV, OH, OK, OR, PA, SC, TX, UT, WA)	N/A	5%	
Annual Rider Charge Rate	N/A	0.95%	
Multi-Asset (No Cap)			
BNP Paribas Multi Asset Diversified 5 Index ¹ 1-Year No Cap Point-to-Point Index Strategy (Participation Rate) 2-Year No Cap Point-to-Point Index Strategy (Participation Rate)		70% 100%	
Equity (No Cap)			
Nasdaq FC Index ^{1, 2} 1-Year No Cap Point-to-Point Index Strategy (Participation Rate) 2-Year No Cap Point-to-Point Index Strategy (Participation Rate)		60% 80%	
Al Powered US Equity Index ¹ 1-Year No Cap Point-to-Point Index Strategy (Participation Rate) 2-Year No Cap Point-to-Point Index Strategy (Participation Rate)		70% 95%	
S&P 500 Daily Risk Control 2 8%™ Index TR (Total Return)¹ 1-Year No Cap Point-to-Point Index Strategy (Participation Rate) 2-Year No Cap Point-to-Point Index Strategy (Annual Spread)		35% 4.50%	
Equity (Cap)			
S&P 500® 1-year Point-to-Point Index Strategy (Cap)		4.00%	
Fixed			
Fixed Account with 1-Year Guarantee		1.50%	
Withdrawal Charge Duration		7 years	

This material is provided by Athene Annuity and Life Company (61689) headquartered in West Des Moines, Iowa, which issues annuities in 49 states (excluding NY) and D.C., and Athene Annuity & Life Assurance Company of New York (68039) headquartered in Pearl River, New York, which issues annuities in New York. Products not available in all states.

68070 (02/03/20)

Athene Performance Elite 7 Athene Performance Elite 7 Plus Qualified³ – must be single ownership Ownership Nonqualified – joint ownership available **Premiums** Minimum – \$10,000 (\$25,000 in TX) Maximum - \$1,000,000 (Single premium only) Withdrawal Charge Contract Yr Charge % CA Rate Schedule⁴ 9.0% 9.0% 2 8.8% 8.2% 3 7.9% 7.0%

5.9%

4.8%

3.6%

7 4.0% 2.5% 8+ 0.0% 0.0%

A Withdrawal Charge in accordance with this schedule will apply to surrenders or amounts withdrawn in excess of the Free Withdrawal amount.

Market Value Adjustment

A Market Value Adjustment applies to surrenders or withdrawals in excess of the Free Withdrawal amount during the withdrawal charge period.

Premium Bonus Vesting Percentage Schedule (Plus only)

*Applied to surrenders or withdrawals in excess of the Free Withdrawal amount.

AK, CT, DE, HI, IL, IN, MD, MN, MO, NJ, OH, OR, PA, SC, UT, WA

Contract Yr	Vesting %
1	0%
2	5%
3	15%
4	25%
5	40%
6	60%
7	80%
8+	100%

4

5

6

6.9%

5.9%

5.0%

1110/110/011/011/111/30/01/111		
Vesting %		
0%		
35%		
50%		
60%		
70%		
85%		
95%		
100%		

CA

Contract Yr	Vesting %
1	0%
2	40%
3	55%
4	60%
5	65%
6	70%
7	75%
8+	100%

This schedule shows the percentage of the Premium Bonus that is vested each Contract Year. It applies only to surrenders and withdrawals in excess of the Free Withdrawal amount.

Free Withdrawal Percentage Schedule⁴

Y1+ 10% The Free Withdrawal amount is calculated by applying the percentage shown in the schedule above to the Accumulated Value as of the previous contract anniversary.

	Athene Performance Elite 7	Athene Performance Elite 7 Plus
Terminal Illness Waiver ⁵ (Not available in CA)	You can withdraw up to 100% of your annuity's Accumulated Value if you're diagnosed with a Terminal Illness that is expected to result in death within one year and you meet the eligibility requirements. This waiver is available after your first Contract Anniversary. You may not be diagnosed during the first Contract Year.	
Confinement Waiver ⁵ (Not available in CA & MA)	After the first Contract Year, you can withdraw up to 100% of your annuity's Accumulated Value if you've been confined to a Qualified Care facility for at least 60 consecutive days and meet the eligibility requirements. You cannot be confined at the time the contract is issued. Confinement period must begin at least one year after the contract date.	
Death Benefit ⁶	Greatest of (i) Accumulated Value with no surrender charges, (ii) the Minimum Guaranteed Contract Value or (iii) the Return of Premium Benefit (if applicable).	
Enhanced Free Withdrawals (Plus only)	If no withdrawals are taken in a given year, up to 20% of the Accumulated Value is available for withdrawal in the next year.	
Return of Premium (Plus only)	After the fourth contract year, the Cash Surrender Value will never be less than the premium minus premium taxes (if applicable) and prior withdrawals, including Withdrawal Charges, Premium Bonus Vesting Adjustment and Market Value Adjustment (if applicable) on those withdrawals.	
Annual Liquidity Rider Charge Rate (Plus only)	0.95% charge deducted from the Accumulated Value during the Rider Charge Period (same duration as the Withdrawal Charge period). The Charge is assessed upon the following: (i) end of each contract year; (ii) when a withdrawal is taken; (iii) on the Annuity Date; (iv) upon surrender; (v) upon the date of proof of death. The rider may not be terminated during the Withdrawal Charge period.	
Enhanced Annuitization (Not Available in CA) (Plus only)	After the fifth contract year, you may elect to surrender your contract and apply the Accumulated Value to one of five settlement options. No Withdrawal Charges, Premium Bonus Vesting Adjustments or Market Value Adjustments will apply upon election of this feature, provided one of the Settlement Options is elected and annuity payments commence. Please refer to the Certificate of Disclosure for specific settlement options.	

¹ Because the index applies a volatility control mechanism, the range of both the positive and negative performance of the index is limited.

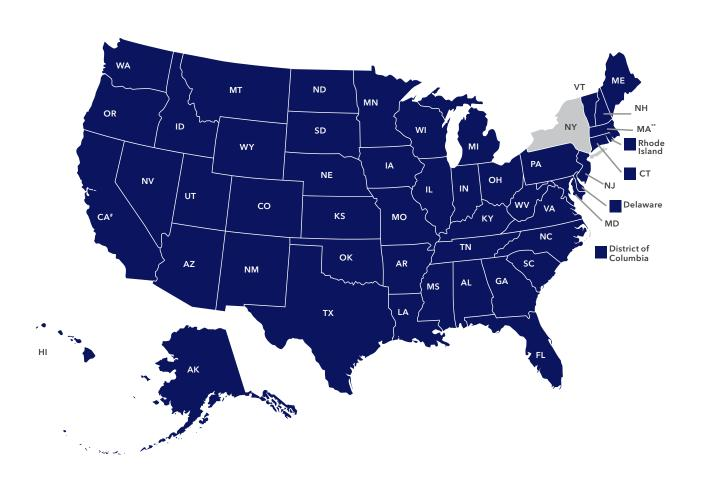
² The Index features a performance control mechanism that limits its maximum growth potential within any given month. Consumers may therefore forgo part of the growth of the Index if it rises beyond this limit within a month.

³ Under current tax law, the Internal Revenue Code already provides tax deferral to qualified contracts, such as IRAs, so there is no additional tax benefit obtained by funding a qualified contract with an annuity; consider the other benefits provided by an annuity, such as lifetime income and a Death Benefit.

⁴ Withdrawals prior to age 59½ may be subject to a 10% IRS penalty.

⁵ Limitations, variations and exclusions apply. Please see the Certificate of Disclosure for more information.

⁶ After annuitization, payments will be consistent with the settlement option selected.



State Availability



^{**}Confinement Waiver not available in MA.

S&P 500® • The "S&P 500® and S&P 500 Daily Risk Control 2 8%™ Index TR (Total Return)" are products of S&P Dow Jones Indices LLC, a division of S&P Global, or its affiliates ("SPDJI") and has been licensed for use by Athene Annuity and Life Company. Standard & Poor's® and S&P® are registered trademarks of Standard & Poor's Financial Services LLC, a division of S&P Global ("S&P"); Dow Jones® is a registered trademark of Dow Jones Trademark Holdings LLC ("Dow Jones"); and these trademarks have been licensed for use by SPDJI and sublicensed for certain purposes by Athene Annuity and Life Company. It is not possible to invest directly in an index. Athene Annuity and Life Company's Products are not sponsored, endorsed, sold or promoted by SPDJI, Dow Jones, S&P, any of their respective affiliates (collectively, "S&P Dow Jones Indices"). S&P Dow Jones Indices do not make any representation or warranty, express or implied, to the owners of the Athene Annuity and Life Company's Products or any member of the public regarding the advisability of investing in securities generally or in Athene Annuity and Life Company's Products particularly or the ability of the S&P 500® and S&P 500 Daily Risk Control 2 8%™ Index TR (Total Return) to track general market performance. Past performance of an index is not an indication or

[#]Confinement and Terminal Illness Waivers not available in CA.

guarantee of future results. S&P Dow Jones Indices' only relationship to Athene Annuity and Life Company with respect to the S&P 500® and S&P 500 Daily Risk Control 2 8%™ Index TR (Total Return) is the licensing of the Index and certain trademarks, service marks and/or trade names of S&P Dow Jones Indices and/or its licensors. The S&P 500® and S&P 500 Daily Risk Control 2 8%™ Index TR (Total Return) are determined, composed and calculated by S&P Dow Jones Indices without regard to Athene Annuity and Life Company or the Athene Annuity and Life Company's Products. S&P Dow Jones Indices have no obligation to take the needs of Athene Annuity and Life Company or the owners of Athene Annuity and Life Company's Products into consideration in determining, composing or calculating the S&P 500® and S&P 500 Daily Risk Control 2 8%™ Index TR (Total Return). S&P Dow Jones Indices are not responsible for and have not participated in the determination of the prices, and amount of Athene Annuity and Life Company's Products or the timing of the issuance or sale of Athene Annuity and Life Company's Products or in the determination or calculation of the equation by which Athene Annuity and Life Company's Products are to be converted into cash, surrendered or redeemed, as the case may be. S&P Dow Jones Indices has no obligation or liability in connection with the administration, marketing or trading of Athene Annuity and Life Company's Products. There is no assurance that investment products based on the S&P 500® and S&P 500 Daily Risk Control 2 8%™ Index TR (Total Return) will accurately track index performance or provide positive investment returns. S&P Dow Jones Indices LLC is not an investment or tax advisor. A tax advisor should be consulted to evaluate the impact of any tax-exempt securities on portfolios and the tax consequences of making any particular investment decision. Inclusion of a security within an index is not a recommendation by S&P Dow Jones Indices to buy, sell, or hold such security, nor is it considered to be

NEITHER S&P DOW JONES INDICES NOR THIRD PARTY LICENSOR GUARANTEES THE ADEQUACY, ACCURACY, TIMELINESS AND/OR THE COMPLETENESS OF THE S&P 500® AND S&P 500 DAILY RISK CONTROL 2 8%™ INDEX TR (TOTAL RETURN) OR ANY DATA RELATED THERETO OR ANY COMMUNICATION, INCLUDING BUT NOT LIMITED TO, ORAL OR WRITTEN COMMUNICATION (INCLUDING ELECTRONIC COMMUNICATIONS) WITH RESPECT THERETO. S&P DOW JONES INDICES SHALL NOT BE SUBJECT TO ANY DAMAGES OR LIABILITY FOR ANY ERRORS, OMISSIONS, OR DELAYS THEREIN. S&P DOW JONES INDICES MAKES NO EXPRESS OR IMPLIED WARRANTIES, AND EXPRESSLY DISCLAIMS ALL WARRANTIES, OF MERCHANTABILITY OR FITNESS FOR A PARTICULAR PURPOSE OR USE OR AS TO RESULTS TO BE OBTAINED BY ATHENE ANNUITY AND LIFE COMPANY, OWNERS OF THE ATHENE ANNUITY AND LIFE COMPANY'S PRODUCTS, OR ANY OTHER PERSON OR ENTITY FROM THE USE OF THE S&P 500® AND S&P 500 DAILY RISK CONTROL 2 8%™ INDEX TR (TOTAL RETURN) OR WITH RESPECT TO ANY DATA RELATED THERETO. WITHOUT LIMITING ANY OF THE FOREGOING, IN NO EVENT WHATSOEVER SHALL S&P DOW JONES INDICES BE LIABLE FOR ANY INDIRECT, SPECIAL, INCIDENTAL, PUNITIVE, OR CONSEQUENTIAL DAMAGES INCLUDING BUT NOT LIMITED TO, LOSS OF PROFITS, TRADING LOSSES, LOST TIME OR GOODWILL, EVEN IF THEY HAVE BEEN ADVISED OF THE POSSIBILITY OF SUCH DAMAGES, WHETHER IN CONTRACT, TORT, STRICT LIABILITY, OR OTHERWISE. THERE ARE NO THIRD PARTY BENEFICIARIES OF ANY AGREEMENTS OR ARRANGEMENTS BETWEEN S&P DOW JONES INDICES AND ATHENE ANNUITY AND LIFE COMPANY, OTHER THAN THE LICENSORS OF S&P DOW JONES INDICES.

Nasdaq FC Index • Athene Annuity and Life Company's Product ("Product") is not sponsored, endorsed, sold or promoted by BofA Securities, Inc. or its affiliates ("BofAS"). BofAS has not passed on the legality or suitability of, or the accuracy or adequacy of descriptions and disclosures relating to, the Product, nor makes any representation or warranty, express or implied, to the owners of the Product or any member of the public regarding the Product or the advisability of purchasing the Product, particularly the ability of the NASDAQ FC Index ("Index") to track performance of any market or strategy. BofAS's only relationship to Athene Annuity and Life Company ("Licensee") is the licensing of certain trademarks and trade names and the Index or components thereof. The Index is determined, composed and calculated by BofAS without regard to the Licensee or the Product or its holders. BofAS has no obligation to take the needs of the Licensee or the holders of the Product into consideration in determining, composing or calculating the Index. BofAS is not responsible for and has not participated in the determination of the timing of, prices of, or quantities of the Product to be issued or in the determination or calculation of the equation by which the Product is to be priced, sold, or purchased, or redeemed. BofAS has no obligation or liability in connection with the administration or marketing of the Product.

BOFAS DOES NOT GUARANTEE THE ACCURACY AND/OR THE COMPLETENESS OF THE INDEX OR ANY DATA INCLUDED THEREIN AND BOFAS SHALL HAVE NO LIABILITY FOR ANY ERRORS, OMISSIONS, UNAVAILABILITY, OR INTERRUPTIONS THEREIN. BOFAS MAKES NO WARRANTY, EXPRESS OR IMPLIED, AS TO RESULTS TO BE OBTAINED BY LICENSEE, HOLDERS OF THE PRODUCT OR ANY OTHER PERSON OR ENTITY FROM THE USE OF THE INDEX OR ANY DATA INCLUDED THEREIN. BOFAS MAKES NO EXPRESS OR IMPLIED WARRANTIES AND EXPRESSLY DISCLAIMS ALL WARRANTIES OF MERCHANTABILITY OR FITNESS FOR A PARTICULAR PURPOSE OR USE, WITH RESPECT TO THE INDEX OR ANY DATA INCLUDED THEREIN. WITHOUT LIMITING ANY OF THE FOREGOING, IN NO EVENT SHALL BOFAS HAVE ANY LIABILITY FOR ANY SPECIAL, PUNITIVE, INDIRECT, INCIDENTAL, CONSEQUENTIAL DAMAGES, OR LOST PROFITS, EVEN IF NOTIFIED OF THE POSSIBILITY OF SUCH DAMAGES.

The Product is not sponsored, endorsed, sold or promoted by Nasdaq, Inc. or its affiliates (Nasdaq, with its affiliates, are referred to as the "Corporations"). The Corporations have not passed on the legality or suitability of, or the accuracy or adequacy of descriptions and disclosures relating to, the Product. The Corporations make no representation or warranty, express or implied to the owners of the Product or any member of the public regarding the advisability of investing in securities generally or in the Product particularly, or the ability of the NASDAQ-100 Index and NASDAQ FC Index to track general stock market performance. The Corporations' only relationship to BofA Securities, Inc. ("BofAS") is in the licensing of Nasdaq® and certain trade names of the Corporations and the use of the NASDAQ-100 Index which is determined, composed and calculated by Nasdaq without regard to BofAS or the Product. Nasdaq has no obligation to take the needs of BofAS or the owners of the Product into consideration in determining, composing or calculating the NASDAQ-100 Index. The Corporations are not responsible for and have not participated in the determination of the timing of, prices at, or quantities of the Product to be issued or in the determination or calculation by which the Product is to be converted into cash. The Corporations have no liability in connection with the administration, marketing or trading of the Product.

THE CORPORATIONS DO NOT GUARANTEE THE ACCURACY AND/OR UNINTERRUPTED CALCULATION OF THE NASDAQ-100 INDEX OR ANY DATA INCLUDED THEREIN. THE CORPORATIONS MAKE NO WARRANTY, EXPRESS OR IMPLIED, AS TO RESULTS TO BE OBTAINED BY BOFAS, OWNERS OF THE PRODUCT, OR ANY OTHER PERSON OR ENTITY FROM THE USE OF THE NASDAQ-100 INDEX AND NASDAQ FC INDEX OR ANY DATA INCLUDED THEREIN. THE CORPORATIONS MAKE NO EXPRESS OR IMPLIED WARRANTIES, AND EXPRESSLY DISCLAIM ALL WARRANTIES OF MERCHANTABILITY OR FITNESS FOR A PARTICULAR PURPOSE OR USE WITH RESPECT TO THE NASDAQ-100 INDEX AND NASDAQ FC INDEX OR ANY DATA INCLUDED THEREIN. WITHOUT LIMITING ANY OF THE FOREGOING, IN NO EVENT SHALL THE CORPORATIONS HAVE ANY LIABILITY FOR ANY LOST PROFITS OR SPECIAL, INCIDENTAL, PUNITIVE, INDIRECT, OR CONSEQUENTIAL DAMAGES, EVEN IF NOTIFIED OF THE POSSIBILITY OF SUCH DAMAGES.

BNP Paribas Multi Asset Diversified 5 Index • The BNP Paribas Multi Asset Diversified 5 Index (the "BNPP MAD 5 Index") is the exclusive property of BNP Paribas or one of its affiliates (BNP Paribas and its affiliates are hereinafter called "BNPP") and is determined, composed and calculated by BNPP. "BNPP", "BNPP", "BNPP", "BNPP Paribas", "BNPP MAD 5 Index" and "BNP Paribas Multi Asset Diversified 5 Index" (collectively, the "BNPP Marks") are trademarks or service marks of BNPP and have been licensed by Athene Annuity and Life Company (the "Company") for use in a fixed indexed annuity offered by the Company. The fixed indexed annuity is not, in whole or in part, sponsored, structured, priced, endorsed, offered, sold, issued or promoted by BNPP or any of its affiliates, or any third party licensor of information to BNPP. BNPP's only relationship to the Company is the licensing of the BNPP MAD 5 Index and BNPP Marks for certain purposes. BNPP shall not have any liability with respect to a fixed indexed annuity in which an interest crediting option is based on the BNPP MAD 5 Index, and is not liable for any loss relating to the fixed indexed annuity, whether arising directly or indirectly from the use of the BNPP MAD 5 Index, its methodology, any BNPP Mark or otherwise.

In calculating the level of the BNPP MAD 5 Index, BNPP deducts a servicing cost of 0.50% per annum, calculated on a daily basis. In addition, the BNPP MAD 5 Index methodology embeds certain costs which cover among other things, rebalancing and replication costs. Such costs may vary over time with market conditions. These costs reduce the potential positive change in the BNPP MAD 5 Index and thus the amount of interest that will be credited to the fixed indexed annuity that includes the BNPP MAD 5 Index.

Al Powered US Equity Index • The Al Powered US Equity Index (the "AiPEX Index") is the exclusive property of EquBot Inc. ("EquBot") and administered, calculated, and published by Solactive AG. EquBot, AiPEX, and "Al Powered US Equity Index" (collectively, the "AiPEX Marks") are trademarks or service marks of EquBot and have been licensed by HSBC and sub-licensed by Athene Annuity and Life Company (the "Company") for use in a fixed indexed annuity offered by the Company. The fixed indexed annuity is not, in whole or in part, sponsored, structured, priced, endorsed, offered, sold, issued or promoted by EquBot or HSBC or any of their affiliates. EquBot and HSBC's only relationship to the Company is the licensing of the AiPEX Index and AiPEX Marks for certain purposes. EquBot and HSBC shall not have any liability with respect to a fixed indexed annuity in which an interest crediting option is based on the AiPEX Index and are not liable for any loss relating to the fixed indexed annuity, whether arising directly or indirectly from the use of the AiPEX Index, its methodology, any AiPEX Mark or otherwise. Neither EquBot nor HSBC has any obligation to take into consideration any of the needs of the Company or any of the owners, annuitants or beneficiaries of the fixed indexed annuity, in designing, calculating, administering or licensing the AiPEX Index.

NEITHER EQUBOT, HSBC, SOLACTIVE AG, OR THEIR SUPPLIERS GUARANTEES THE ACCURACY, ADEQUACY, TIMELINESS, COMPLETENESS OR AVAILABILITY OF THE AIPEX INDEX OR ANY COMPONENT THEREOF OR DATA INCLUDED THEREIN, OR THAT NO ERROR, OMISSION, DELAY OR INTERRUPTION WILL EXIST THEREIN. NEITHER HSBC NOR EQUBOT OR THEIR SUPPLIERS, MAKES ANY REPRESENTATION OR WARRANTY, AND EACH OF HSBC AND EQUBOT AND THEIR SUPPLIERS EXPRESSLY DISCLAIMS ALL REPRESENTATIONS AND WARRANTIES, EXPRESS OR IMPLIED, INCLUDING, WITHOUT LIMITATION, THOSE REGARDING (I) MERCHANTABILITY OR FITNESS FOR A PARTICULAR PURPOSE OR USE, OR (II) THE ADVISABILITY OF ANY PERSON INVESTING IN THE FIXED INDEXED ANNUITY.

No purchaser, seller or holder of the fixed indexed annuity, or any other person or entity, should use or refer to any AiPEX Mark or other EquBot trade name to sponsor, endorse, market or promote the fixed indexed annuity without a license from EquBot and HSBC. Under no circumstances may any person or entity claim any affiliation or association with EquBot or HSBC without the prior written permission of EquBot or HSBC.

In calculating the performance of the AiPEX Index, EquBot deducts a servicing cost of 0.50% per annum, calculated on a daily basis. Such costs may vary over time with market conditions. These costs reduce the potential positive change in the AiPEX Index and thus the amount of interest that will be credited to the fixed indexed annuity option based on the AiPEX Index.

The volatility control applied by EquBot may reduce the potential positive or negative change in the AiPEX Index and thus the amount of interest that will be credited to the fixed indexed annuity option that is based on the AiPEX Index.

Nothing provided herein should be construed as HSBC or EquBot or their suppliers providing tax, legal, or investment advice nor is HSBC or its suppliers recommending engaging in any investment strategy or transaction.

Guarantees based on the financial strength and claims-paying ability of the issuing company.

Athene Performance Elite [GEN (09/15) NB, GEN10 (04/14), TBS15 (09/12)] Athene Performance Elite Plus [BONUS (04/17)] and Enhanced Liquidity Rider [ICC15 PEPR (11/14)] or state variations are issued by Athene Annuity and Life Company, West Des Moines, IA. Product features, limitations and availability vary; see the Certificate of Disclosure for details. Products not available in all states.

This material is a general description intended for general public use. Athene Annuity and Life Company (61689), headquartered in West Des Moines, Iowa, and issuing annuities in 49 states (excluding NY) and D.C., and Athene Annuity & Life Assurance Company of New York (68039), headquartered in Pearl River, New York, and issuing annuities in New York, are not undertaking to provide investment advice for any individual or in any individual situation, and therefore nothing in this should be read as investment advice. Please reach out to your financial professional if you have any guestions about Athene products or their features.

The term "financial professional" is not intended to imply engagement in an advisory business with compensation unrelated to sales. Financial professionals will be paid a commission on the sale of an Athene annuity.

ATHENE ANNUITIES ARE PRODUCTS OF THE INSURANCE INDUSTRY AND NOT GUARANTEED BY ANY BANK NOR INSURED BY FDIC OR NCUA/ NCUSIF. MAY LOSE VALUE. NO BANK/CREDIT UNION GUARANTEE. NOT A DEPOSIT. NOT INSURED BY ANY FEDERAL GOVERNMENT AGENCY. MAY ONLY BE OFFERED BY A LICENSED INSURANCE AGENT.

This insert must be accompanied by the applicable product brochure and Certificate of Disclosure which provide more detailed product information including all charges or limitations as well as definitions of capitalized terms.

For use in AK, AL, AR, AZ, CA, CO, CT, DC, DE, FL, GA, HI, IA, ID, IL, IN, KS, KY, LA, MA, MD, ME, MI, MN, MO, MS, MT, NC, ND, NE, NH, NJ, NM, NV, OH, OK, OR, PA, RI, SC, SD, TN, TX, UT, VA, VT, WA, WI, WV and WY.

Product Guide

Rates effective February 3, 2020



	Performanc	e Elite 10
nterest Crediting Rates	Base	Plus
Premium Bonus		
Most states: AL, AZ, AR, CO, DC, FL (issue ages 0-64), GA, HI, ID, IL, IA, IN, KS, KY, LA, MA, ME, MI, MO, MS, MT, NE, NH, NM, NC, ND, RI, SD, TN, VT, VA, WV, WI, WY	4%	10%
AK, CT, DE, MN, NJ, NV, OK, OR, PA, SC, UT, TX, WA	3%	8%
CA	2%	7%
FL (issue ages 65-78), MD	3%	9%
ОН	3%	7%
Annual Rider Charge Rate	N/A	0.95%
Multi-Asset (No Cap)		
BNP Paribas Multi Asset Diversified 5 Index ¹ 1-Year No Cap Point-to-Point Index Strategy (Participation Rate) 2-Year No Cap Point-to-Point Index Strategy (Participation Rate)		65% 90%
Equity (No Cap)		
Nasdaq FC Index ^{1, 2} 1-Year No Cap Point-to-Point Index Strategy (Participation Rate) 2-Year No Cap Point-to-Point Index Strategy (Participation Rate)		55% 70%
Al Powered US Equity Index ¹ 1-Year No Cap Point-to-Point Index Strategy (Participation Rate) 2-Year No Cap Point-to-Point Index Strategy (Participation Rate)	60% 80%	
S&P 500 Daily Risk Control 2 8%™ Index TR (Total Return)¹ 1-Year No Cap Point-to-Point Index Strategy (Participation Rate) 2-Year No Cap Point-to-Point Index Strategy (Annual Spread)	30% 5.25%	
Equity (Cap)		
S&P 500®		
1-year Point-to-Point Index Strategy (Cap)		3.50%
Fixed		
Fixed Account with 1-Year Guarantee		1.40%
Withdrawal Charge Duration		10 years

This material is provided by Athene Annuity and Life Company (61689) headquartered in West Des Moines, Iowa, which issues annuities in 49 states (excluding NY) and D.C., and Athene Annuity & Life Assurance Company of New York (68039) headquartered in Pearl River, New York, which issues annuities in New York. Products not available in all states.

Product Guide

Rates effective February 3, 2020



Interest Crediting Rates	Athene Agility 10
Multi-Asset (No Cap)	
BNP Paribas Multi Asset Diversified 5 Index 2-Year No Cap Point-to-Point Index Strategy (Participation Rate) 1-Year No Cap Point-to-Point Index Strategy (Participation Rate)	85% 60%
Equity (No Cap)	
Nasdaq FC Index ^{1, 2} 2-Year No Cap Point-to-Point Index Strategy (Participation Rate) 1-Year No Cap Point-to-Point Index Strategy (Participation Rate) Al Powered US Equity Index ¹ 2-Year No Cap Point-to-Point Index Strategy (Participation Rate) 1-Year No Cap Point-to-Point Index Strategy (Participation Rate)	65% 50% 75% 55%
Equity (Cap)	
S&P 500® 2-Year Point-to-Point Index Strategy (Cap) 1-Year Point-to-Point Index Strategy (Cap) Bailout Cap Rate	7.00% 3.25% 0.50%
Fixed	
Fixed Account with 1-Year Guarantee	1.30%
Withdrawal Charge Duration	10 years

Rates shown are guaranteed for the initial term only and are subject to change.

¹Because the index applies a volatility control mechanism, the range of both the positive and negative performance of the index is limited. The index is managed to create stabilized performance and avoid very high positive returns and very low negative returns.

²The Index features a performance control mechanism that limits its maximum growth potential within any given month. Consumers may therefore forego part of the growth of the Index if it rises beyond this limit within a month.

This material is provided by Athene Annuity and Life Company (61689) headquartered in West Des Moines, Iowa, which issues annuities in 49 states (excluding NY) and D.C., and Athene Annuity & Life Assurance Company of New York (68039) headquartered in Pearl River, New York, which issues annuities in New York. Products not available in all states.

Base Product

Issue Ages	Owner and Annu	uitant: 4	10-80									
Ownership	IRA – Must be single ownership, but joint payout is available for spouses. Nonqualified – Owner and Annuitant must be the same person, unless the Owner is a non-natural person, like a trust. If there are Joint Owners, they must be natural persons and they must be Joint Annuitants. Also, Joint Annuitants must be spouses.											
Premiums	Single premium	Single premium only: Minimum – \$10,000 (\$5,000 in AK, HI, MN, MO, NJ, OR, PA, TX, UT, WA) Maximum – \$1,000,000										
Withdrawal Charge Schedule	Contract Year	1	2	3	4	5	6	7	8	9	10	11+
Schedule	Charge Percent	9%	9%	8%	7%	6%	5%	4%	3%	2%	1%	0%
	For CA:	9%	8.2%	7%	5.9%	4.8%	3.6%	2.5%	1.3%	0.1%	0%	0%
Terminal Illness Waiver ¹	you can withdraw up to 100% of your annuity's Accumulated Value if the Annuitant is diagnosed with a Terminal Illness that is expected to result in death within one-year and you meet the eligibility requirements. This waiver is available after your first Contract Anniversary. You may not be diagnosed during the first Contract Year. Additional limitations, state variations and											
	eligibility require	ements. ed durin	nat is ex This wa g the fi	pected liver is rst Cor	l to resu availabl ntract Ye	ult in de le after ear. Ado	eath wit your fir litional	hin one st Con Iimitati	e-year a tract Ar ons, sta	nd you niversa ate varia	meet i ry. You itions a	the may
Confinement Waiver ²	eligibility require	ements. ed durin apply. P ntract Y s confir quireme variatio	This wang the find lease see the dear, you need to a sents. Con	pected liver is rst Cor ee the (can w Qualif	I to result available tract Yes Certification ithdraw fied Carlent mu	ult in de le after ear. Ado ate of D v up to re facilit ist begi	eath wit your fir ditional isclosu 100% c ty for at	hin one st Con- limitating re for re- of your least 6 the first	e-year a tract Ar ons, sta nore inf annuity 0 conse t contra	ind you iniversal ite varial formation 's Accu ecutive ct year.	meet in ry. You itions a con. mulate days a Additi	the may and ed Valu nd me
Confinement Waiver ² Bailout Feature	eligibility required not be diagnose exclusions may a second of the Annuitant in the eligibility recolumns, state	ements. Ed durin apply. P Intract Y s confir quireme variatio n. the dec have ful	This wa g the fill lease se ear, you ned to a ents. Colons and clared 1 I access Contract	pected pected rst Correct the (can we Qualifinem exclusions -Year F s to you t Anniv	I to result available tract Yes Certificate the Cartificate th	ult in de le after ear. Ado ate of D v up to re facilit est begin ay apply -Point Ir ity's Aco	eath wit your fir litional isclosu 100% c ty for at n after v. Please	hin one st Con- st Con- limitati re for r of your least 6 the first e see th rategy ted Val	e-year a tract Ar ons, sta nore inf annuity 0 conse t contra ne Certi Cap Ra ue – fre	ind you iniversa ite varia formatio 's Accu ecutive ct year. ficate of te belovee of an	meet ry. You itions a con. mulate days a Additi f Discl w the E	the may and ed Valund me onal osure
	eligibility require not be diagnose exclusions may a After the first Co if the Annuitant i the eligibility reclimitations, state more informatio If Athene lowers Cap Rate, you'll I up to 30 days after the first Cap Rate, you'll I up to 30 days after the diagnose of the control of the contr	ements. Ed durin Apply. P Intract Y Is confir Quireme Variation the decenave ful Eer the (Vindow, Intract Y Intract	This wang the find lease see are you need to a cents. Contract all chains of the work charge	pectectiver is rst Correct the Correct to you the Correct to you the Correct to you the Correct to you the Correct	I to result available itract Yes Certificate ithdraw fied Carlent multions material available it	ult in de le after ear. Ado ate of D v up to re facilit ast begin ay apply -Point Ir ity's Aco in which ly.	eath with your fir litional pisclosured and the Barrandex Strumulan the Barrander that enitation	hin one st Con- limitati re for r of your least 6 the first e see the rategy ted Val ailout Constant of the co	e-year a tract Ar ons, sta nore inf annuity 0 conse t contra ne Certi Cap Rate ap Rate s the Fr	ind you iniversal ate varial formation 's Accurative ecutive ct year. ficate of the below ee of an e was p	meet ry. You itions a con. mulate days a Additi f Discl w the E y chargierced:	the may and ed Valued Med Med Med Med Med Med Med Med Med M

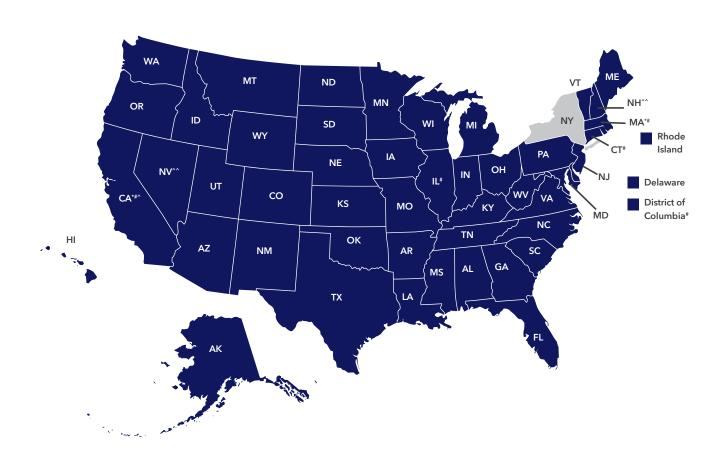
 $^{^{\}rm 1}$ No waiting period in CT, MD, MA and TX. Not available in CA. $^{\rm 2}$ No waiting period in CT and TX. Not available in CA and MA.

Income and Death Benefit Rider – included, no additional charge

Issue Ages	40-80
Benefit Base Bonus	20%
Benefit Base Growth	The Benefit Base ¹ is equal to the Initial Premium, plus the Benefit Base bonus amount. On each Contract Anniversary, the Benefit Base will be credited 175% of the dollar amount credited to the Accumulated Value. During the Income Phase, the Benefit Base will continue to grow by 175% of the dollar amount credited to the Accumulated Value.
Minimum Attained Age for Lifetime Income Withdrawals	50
Withdrawals	All withdrawals will reduce the Benefit Base by the same percentage that the Accumulated Value is reduced by.
Income Payout Option	Earnings-Indexed Income
Lifetime Income Waiting Period	10 years
Enhanced Death Benefit ²	The Benefit Base is paid out in equal payments over the currently declared Death Benefit Payout Period. The Death Benefit Payout Period is currently set to five years and is guaranteed not to exceed ten years.
Enhanced Income Benefit Availability and Qualification	To qualify for the Enhanced Income Benefit, the person for whom Lifetime Income Withdrawals are based must be confined to Qualified Care Facility for 180 out of the last 250 days. If qualifications are met, the Lifetime Income Withdrawal amount will be doubled. There is no Enhanced Income Benefit Limit Period as long as the eligibility requirements are met and the Accumulated Value is greater than zero. Not available in all states.

¹The Benefit Base is used only for the calculation of the rider benefits. It cannot be withdrawn in a lump sum. It does not have a cash value or a surrender value.

² Enhanced Death Benefit capped at 125% Cash Surrender Value or 250% net premium in AK, HI, NJ, PA and WA.



State Availability



^{*}Confinement Waiver not available in CA and MA

^{*}Enhanced Income Benefit not available in CA, CT, DC, IL and MA

[^]Terminal Illness Waiver not available in CA

^{^^2-}Year S&P 500® Point-to-Point Index Strategy Not Available in NH and NV

Guarantees provided by annuities are subject to the financial strength of the issuing insurance company.

S&P 500® • The "S&P 500®" is a product of S&P Dow Jones Indices LLC, a division of S&P Global, or its affiliates ("SPDJI") and has been licensed for use by Athene Annuity and Life Company. Standard & Poor's® and S&P® are registered trademarks of Standard & Poor's Financial Services LLC, a division of S&P Global ("S&P"); Dow Jones® is a registered trademark of Dow Jones Trademark Holdings LLC ("Dow Jones"); and these trademarks have been licensed for use by SPDJI and sublicensed for certain purposes by Athene Annuity and Life Company. It is not possible to invest directly in an index. Athene Annuity and Life Company's Products are not sponsored, endorsed, sold or promoted by SPDJI, Dow Jones, S&P, any of their respective affiliates (collectively, "S&P Dow Jones Indices"). S&P Dow Jones Indices do not make any representation or warranty, express or implied, to the owners of the Athene Annuity and Life Company's Products or any member of the public regarding the advisability of investing in securities generally or in Athene Annuity and Life Company's Products particularly or the ability of the S&P 500® to track general market performance. Past performance of an index is not an indication or quarantee of future results. S&P Dow Jones Indices only relationship to Athene Annuity and Life Company with respect to the S&P 500® is the licensing of the Index and certain trademarks, service marks and/or trade names of S&P Dow Jones Indices and/or its licensors. The S&P 500® is determined, composed and calculated by S&P Dow Jones Indices without regard to Athene Annuity and Life Company or the Athene Annuity and Life Company's Products. S&P Dow Jones Indices have no obligation to take the needs of Athene Annuity and Life Company or the owners of Athene Annuity and Life Company's Products into consideration in determining, composing or calculating the S&P 500®. S&P Dow Jones Indices are not responsible for and have not participated in the determination of the prices, and amount of Athene Annuity and Life Company's Products or the timing of the issuance or sale of Athene Annuity and Life Company's Products or in the determination or calculation of the equation by which Athene Annuity and Life Company's Products is to be converted into cash, surrendered or redeemed, as the case may be. S&P Dow Jones Indices has no obligation or liability in connection with the administration, marketing or trading of Athene Annuity and Life Company's Products. There is no assurance that investment products based on the S&P 500® will accurately track index performance or provide positive investment returns. S&P Dow Jones Indices LLC is not an investment or tax advisor. A tax advisor should be consulted to evaluate the impact of any tax-exempt securities on portfolios and the tax consequences of making any particular investment decision. Inclusion of a security within an index is not a recommendation by S&P Dow Jones Indices to buy, sell, or hold such security, nor is it considered to be investment advice.

NEITHER S&P DOW JONES INDICES NOR THIRD PARTY LICENSORGUARANTEES THE ADEQUACY, ACCURACY, TIMELINESS AND/OR THE COMPLETENESS OF THE S&P 500® OR ANY DATA RELATED THERETO OR ANY COMMUNICATION, INCLUDING BUT NOT LIMITED TO, ORAL OR WRITTEN COMMUNICATION (INCLUDING ELECTRONIC COMMUNICATIONS) WITH RESPECT THERETO. S&P DOW JONES INDICES SHALL NOT BE SUBJECT TO ANY DAMAGES OR LIABILITY FOR ANY ERRORS, OMISSIONS, OR DELAYS THEREIN. S&P DOW JONES INDICES MAKES NO EXPRESS OR IMPLIED WARRANTIES, AND EXPRESSLY DISCLAIMS ALL WARRANTIES, OF MERCHANTABILITY OR FITNESS FOR A PARTICULAR PURPOSE OR USE OR AS TO RESULTS TO BE OBTAINED BY ATHENE ANNUITY AND LIFE COMPANY, OWNERS OF THE ATHENE ANNUITY AND LIFE COMPANY'S PRODUCTS, OR ANY OTHER PERSON OR ENTITY FROM THE USE OF THE S&P 500® OR WITH RESPECT TO ANY DATA RELATED THERETO. WITHOUT LIMITING ANY OF THE FOREGOING, IN NO EVENT WHATSOEVER SHALL S&P DOW JONES INDICES BE LIABLE FOR ANY INDIRECT, SPECIAL, INCIDENTAL, PUNITIVE, OR CONSEQUENTIAL DAMAGES INCLUDING BUT NOT LIMITED TO, LOSS OF PROFITS, TRADING LOSSES, LOST TIME OR GOODWILL, EVEN IF THEY HAVE BEEN ADVISED OF THE POSSIBILITY OF SUCH DAMAGES, WHETHER IN CONTRACT, TORT, STRICT LIABILITY, OR OTHERWISE. THERE ARE NO THIRD PARTY BENEFICIARIES OF ANY AGREEMENTS OR ARRANGEMENTS BETWEEN S&P DOW JONES INDICES AND ATHENE ANNUITY AND LIFE COMPANY, OTHER THAN THE LICENSORS OF S&P DOW JONES INDICES.

Nasdaq FC Index • Athene Annuity and Life Company's Product ("Product") is not sponsored, endorsed, sold or promoted by BofA Securities, Inc. or its affiliates ("BofAS"). BofAS has not passed on the legality or suitability of, or the accuracy or adequacy of descriptions and disclosures relating to, the Product, nor makes any representation or warranty, express or implied, to the owners of the Product or any member of the public regarding the Product or the advisability of purchasing the Product, particularly the ability of the NASDAQ FC Index ("Index") to track performance of any market or strategy. BofAS's only relationship to Athene Annuity and Life Company ("Licensee") is the licensing of certain trademarks and trade names and the Index or components thereof. The Index is determined, composed and calculated by BofAS without regard to the Licensee or the Product or its holders. BofAS has no obligation to take the needs of the Licensee or the holders of the Product into consideration in determining, composing or calculating the Index. BofAS is not responsible for and has not participated in the determination of the timing of, prices of, or quantities of the Product to be issued or in the determination or calculation of the equation by which the Product is to be priced, sold, or purchased, or redeemed. BofAS has no obligation or liability in connection with the administration or marketing of the Product

BOFAS DOES NOT GUARANTEE THE ACCURACY AND/OR THE COMPLETENESS OF THE INDEX OR ANY DATA INCLUDED THEREIN AND BOFAS SHALL HAVE NO LIABILITY FOR ANY ERRORS, OMISSIONS, UNAVAILABILITY, OR INTERRUPTIONS THEREIN. BOFAS MAKES NO WARRANTY, EXPRESS OR IMPLIED, AS TO RESULTS TO BE OBTAINED BY LICENSEE, HOLDERS OF THE PRODUCT OR ANY OTHER PERSON OR ENTITY FROM THE USE OF THE INDEX OR ANY DATA INCLUDED THEREIN. BOFAS MAKES NO EXPRESS OR IMPLIED WARRANTIES AND EXPRESSLY DISCLAIMS ALL WARRANTIES OF MERCHANTABILITY OR FITNESS FOR A PARTICULAR PURPOSE OR USE, WITH RESPECT TO THE INDEX OR ANY DATA INCLUDED THEREIN. WITHOUT LIMITING ANY OF THE FOREGOING, IN NO EVENT SHALL BOFAS HAVE ANY LIABILITY FOR ANY SPECIAL, PUNITIVE, INDIRECT, INCIDENTAL, CONSEQUENTIAL DAMAGES, OR LOST PROFITS, EVEN IF NOTIFIED OF THE POSSIBILITY OF SUCH DAMAGES.

The Product is not sponsored, endorsed, sold or promoted by Nasdaq, Inc. or its affiliates (Nasdaq, with its affiliates, are referred to as the "Corporations"). The Corporations have not passed on the legality or suitability of, or the accuracy or adequacy of descriptions and disclosures relating to, the Product. The Corporations make no representation or warranty, express or implied to the owners of the Product or any member of the public regarding the advisability of investing in securities generally or in the Product particularly, or the ability of the NASDAQ-100 Index and NASDAQ FC Index to track general stock market performance. The Corporations' only relationship to BofA Securities, Inc. ("BofAS") is in the licensing of Nasdaq® and certain trade names of the Corporations and the use of the NASDAQ-100 Index which is determined, composed and calculated by Nasdaq without regard to BofAS or the Product. Nasdaq has no obligation to take the needs of BofAS or the owners of the Product into consideration in determining, composing or calculating the NASDAQ-100 Index. The Corporations are not responsible for and have not participated in the determination of the timing of, prices at, or quantities of the Product to be issued or in the determination or calculation of the equation by which the Product is to be converted into cash. The Corporations have no liability in connection with the administration, marketing or trading of the Product.

THE CORPORATIONS DO NOT GUARANTEE THE ACCURACY AND/OR UNINTERRUPTED CALCULATION OF THE NASDAQ-100 INDEX OR ANY DATA INCLUDED THEREIN. THE CORPORATIONS MAKE NO WARRANTY, EXPRESS OR IMPLIED, AS TO RESULTS TO BE OBTAINED BY BOFAS, OWNERS OF THE PRODUCT, OR ANY OTHER PERSON OR ENTITY FROM THE USE OF THE NASDAQ-100 INDEX AND NASDAQ FC INDEX OR ANY DATA INCLUDED THEREIN. THE CORPORATIONS MAKE NO EXPRESS OR IMPLIED WARRANTIES, AND EXPRESSLY DISCLAIM ALL WARRANTIES OF MERCHANTABILITY OR FITNESS FOR A PARTICULAR PURPOSE OR USE WITH RESPECT TO THE NASDAQ-100 INDEX AND NASDAQ FC INDEX OR ANY DATA INCLUDED THEREIN. WITHOUT LIMITING ANY OF THE FOREGOING, IN NO EVENT SHALL THE CORPORATIONS HAVE ANY LIABILITY FOR ANY LOST PROFITS OR SPECIAL, INCIDENTAL, PUNITIVE, INDIRECT, OR CONSEQUENTIAL DAMAGES, EVEN IF NOTIFIED OF THE POSSIBILITY OF SUCH DAMAGES.

BNP Paribas Multi Asset Diversified 5 Index • The BNP Paribas Multi Asset Diversified 5 Index (the "BNPP MAD 5 Index") is the exclusive property of BNP Paribas or one of its affiliates (BNP Paribas and its affiliates are hereinafter called "BNPP") and is determined, composed and calculated by BNPP. "BNP", "BNPP", "BNP Paribas", "BNPP MAD 5 Index" and "BNP Paribas Multi Asset Diversified 5 Index" (collectively, the "BNPP Marks") are trademarks or service marks of BNPP and have been licensed by Athene Annuity and Life Company (the "Company") for use in a fixed indexed annuity offered by the Company. The fixed indexed annuity is not, in whole or in part, sponsored, structured, priced, endorsed, offered, sold, issued or promoted by BNPP or any of its affiliates, or any third party licensor of information to BNPP. BNPP's only relationship to the Company is the licensing of the BNPP MAD 5 Index and BNPP Marks for certain purposes. BNPP shall not have any liability with respect to a fixed indexed annuity in which an interest crediting option is based on the BNPP MAD 5 Index, and is not liable for any loss relating to the fixed indexed annuity, whether arising directly or indirectly from the use of the BNPP MAD 5 Index, its methodology, any BNPP Mark or otherwise.

In calculating the level of the BNPP MAD 5 Index, BNPP deducts a servicing cost of 0.50% per annum, calculated on a daily basis. In addition, the BNPP MAD 5 Index methodology embeds certain costs which cover among other things, rebalancing and replication costs. Such costs may vary over time with market conditions. These costs reduce the potential positive change in the BNPP MAD 5 Index and thus the amount of interest that will be credited to the fixed indexed annuity that includes the BNPP MAD 5 Index.

Al Powered US Equity Index • The Al Powered US Equity Index (the "AiPEX Index") is the exclusive property of EquBot Inc. ("EquBot") and administered, calculated, and published by Solactive AG. EquBot, AiPEX, and "Al Powered US Equity Index" (collectively, the "AiPEX Marks") are trademarks or service marks of EquBot and have been licensed by HSBC and sub-licensed by Athene Annuity and Life Company (the "Company") for use in a fixed indexed annuity offered by the Company. The fixed indexed annuity is not, in whole or in part, sponsored, structured, priced, endorsed, offered, sold, issued or promoted by EquBot or HSBC or any of their affiliates. EquBot and HSBC's only relationship to the Company is the licensing of the AiPEX Index and AiPEX Marks for certain purposes. EquBot and HSBC shall not have any liability with respect to a fixed indexed annuity in which an interest crediting option is based on the AiPEX Index and are not liable for any loss relating to the fixed indexed annuity, whether arising directly or indirectly from the use of the AiPEX Index, its methodology, any AiPEX Mark or otherwise. Neither EquBot nor HSBC has any obligation to take into consideration any of the needs of the Company or any of the owners, annuitants or beneficiaries of the fixed indexed annuity, in designing, calculating, administering or licensing the AiPEX Index.

NEITHER EQUBOT, HSBC, SOLACTIVE AG, OR THEIR SUPPLIERS GUARANTEES THE ACCURACY, ADEQUACY, TIMELINESS, COMPLETENESS OR AVAILABILITY OF THE AIPEX INDEX OR ANY COMPONENT THEREOF OR DATA INCLUDED THEREIN, OR THAT NO ERROR, OMISSION, DELAY OR INTERRUPTION WILL EXIST THEREIN. NEITHER HSBC NOR EQUBOT OR THEIR SUPPLIERS, MAKES ANY REPRESENTATION OR WARRANTY, AND EACH OF HSBC AND EQUBOT AND THEIR SUPPLIERS EXPRESSLY DISCLAIMS ALL REPRESENTATIONS AND WARRANTIES, EXPRESS OR IMPLIED, INCLUDING, WITHOUT LIMITATION, THOSE REGARDING (I) MERCHANTABILITY OR FITNESS FOR A PARTICULAR PURPOSE OR USE, OR (II) THE ADVISABILITY OF ANY PERSON INVESTING IN THE FIXED INDEXED ANNUITY.

No purchaser, seller or holder of the fixed indexed annuity, or any other person or entity, should use or refer to any AiPEX Mark or other EquBot trade name to sponsor, endorse, market or promote the fixed indexed annuity without a license from EquBot and HSBC. Under no circumstances may any person or entity claim any affiliation or association with EquBot or HSBC without the prior written permission of EquBot or HSBC.

In calculating the performance of the AiPEX Index, EquBot deducts a servicing cost of 0.50% per annum, calculated on a daily basis. Such costs may vary over time with market conditions. These costs reduce the potential positive change in the AiPEX Index and thus the amount of interest that will be credited to the fixed indexed annuity option based on the AiPEX Index.

The volatility control applied by EquBot may reduce the potential positive or negative change in the AiPEX Index and thus the amount of interest that will be credited to the fixed indexed annuity option that is based on the AiPEX Index.

Nothing provided herein should be construed as HSBC or EquBot or their suppliers providing tax, legal, or investment advice nor is HSBC or its suppliers recommending engaging in any investment strategy or transaction.

Athene Agility GEN (09/15) NB, ICC16 GEN (11/16) NB, ICC16 TBSFIX (11/16), ICC16 PTP (11/16), ICC16 TBSNCPTP (11/16), ICC16 MVA (09/15), ICC16 TPE (06/16), Income and Death Benefit Rider IR (06/18) and Enhanced Income Benefit Endorsement EIBR (06/18) or state variations are issued by Athene Annuity and Life Company, West Des Moines, IA. Product features, limitations and availability vary; see the Certificates of Disclosure for details. Products not available in all states.

This material is a general description intended for general public use. Athene Annuity and Life Company (61689), headquartered in West Des Moines, Iowa, and issuing annuities in 49 states (excluding NY) and D.C., and Athene Annuity & Life Assurance Company of New York (68039), headquartered in Pearl River, New York, and issuing annuities in New York, are not undertaking to provide investment advice for any individual or in any individual situation, and therefore nothing in this should be read as investment advice. Please reach out to your financial professional if you have any questions about Athene products or their features.

The term "financial professional" is not intended to imply engagement in an advisory business with compensation unrelated to sales. Financial professionals will be paid a commission on the sale of an Athene annuity.

ATHENE ANNUITES ARE PRODUCTS OF THE INSURANCE INDUSTRY AND NOT GUARANTEED BY ANY BANK NOR INSURED BY FDIC OR NCUA/NCUSIF. MAY LOSE VALUE. NO BANK/CREDIT UNION GUARANTEE. NOT A DEPOSIT. NOT INSURED BY ANY FEDERAL GOVERNMENT AGENCY. MAY ONLY BE OFFERED BY A LICENSED INSURANCE AGENT.

Annuities contain features, exclusions and limitations that vary by state. For a full explanation of an annuity, please refer to the Certificate of Disclosure and contact your Financial Professional or the company for costs and complete details.



Athene Annuity and Life Company 7700 Mills Civic Parkway West Des Moines, IA 50266-3862

Athene.com

We are Athene. And we are relentless when it comes to creating an innovative portfolio of fixed annuities to meet your accumulation and retirement income needs.

At Athene, we see every day as a new opportunity to measure ourselves against the best – and then we don't stop until we've set the bar even higher. We stand ready to help you achieve more.

Athene Performance Elite 10 Ownership

Athene Performance Elite 10 Plus

Qualified³ – must be single ownership Nonqualified – joint ownership available

Premiums

(Single premium only)

Minimum – \$10,000 (\$5,000 in CT, MN, NJ, OR, PA, TX, WA) Maximum - \$1,000,000

Withdrawal Charge Rate Schedule⁴

Chart A: AL, AZ, AR, CO, DC, FL (ages 0-64), GA, HI, ID, IL, IN, IA, KS, KY, LA, ME, MA, MI, MS, MO, MT, NE, NH, NM, NC, ND, RI, SD, TN, VT, VA, WV, WI, WY

Chart B: AK, CT, DE, MN, NV, NJ, OH, OK, OR, PA, SC, TX, UT, WA

Chart C: FL (ages 65-78) & MD

Chart D: CA

Chart A

Contract Yr	1	2	3	4	5	6	7	8	9	10	11+
Charge %	12%	12%	12%	11%	10%	9%	8%	7%	6%	4%	0%

Chart B

Contract Yr	1	2	3	4	5	6	7	8	9	10	11+
Charge %	8.3%	8.0%	7.1%	6.2%	5.3%	4.4%	3.5%	2.6%	1.6%	0.9%	0%

Chart C

Contract Yr	1	2	3	4	5	6	7	8	9	10	11+
Charge %	10%	10%	10%	10%	9%	8%	7%	6%	5%	4%	0%

Chart D

Contract Yr	1	2	3	4	5	6	7	8	9	10+
Charge %	8.3%	7.8%	6.7%	5.6%	4.5%	3.4%	2.3%	1.2%	0.1%	0%

Please reference left column for applicable states.

A Withdrawal Charge in accordance with this schedule will apply to surrenders or amounts withdrawn in excess of the Free Withdrawal amount.

Market Value Adjustment

(Not applicable in MD & MO)

A Market Value Adjustment applies to surrenders or withdrawals in excess of the Free Withdrawal amount during the withdrawal charge period.

Premium Bonus Vesting Percentage Schedule

*Applied to surrenders or withdrawals in excess of the Free Withdrawal amount.

Chart A: AL, AZ, AR, CO, DC, FL (ages 0-64), GA, HI, ID, IL, IN, IA, KS, KY, LA, ME, MA, MI, MS, MO, MT, NE, NH, NM, NC, ND, RI, SD, TN, VT, VA, WV, WI, WY

Chart B: AK, CT, DE, MN, NV, NJ, OH, OK, OR, PA, SC, TX, UT, WA

Chart C: FL (ages 65-78) & MD

Chart D: CA

Chart A

Contract Yr	1	2	3	4	5	6	7	8	9	10	11+
Charge %	0%	0%	0%	0%	0%	0%	20%	40%	60%	80%	100%

Chart B

Contract Yr	1	2	3	4	5	6	7	8	9	10	11+
Charge %	0%	10%	20%	30%	40%	50%	60%	70%	80%	90%	100%

Chart C

Contract Yr	1	2	3	4	5	6	7	8	9	10	11+
Charge %	0%	0%	0%	0%	0%	0%	20%	40%	60%	80%	100%

Chart D

Contract Yr	1	2	3	4	5	6	7	8	9	10+
Charge %	10%	20%	30%	40%	50%	60%	70%	80%	90%	100%

Please reference left column for applicable states.

This schedule shows the percentage of the Premium Bonus that is vested each Contract Year. It applies only to surrenders and withdrawals in excess of the Free Withdrawal amount.

	Athene Performance Elite 10	Athene Performance Elite 10 Plus								
Free Withdrawal Percentage Schedule ⁴	Y1 Y2+ Plus Y1 Plus Y2+ 0% 5% 10% 10%	The Free Withdrawal amount is calculated by applying the percentage shown to the Accumulated Value as of the previous contract anniversary.								
Terminal Illness Waiver ⁵ (Not available in CA)	You can withdraw up to 100% of your annuity's Accumulated Value if you're diagnosed with a Terminal Illness that is expected to result in death within one year and you meet the eligibility requirements. This waiver is available after your first Contract Anniversary. You may not be diagnosed during the first Contract Year.									
Confinement Waiver ⁵ (Not available in CA & MA)	Value if you've been confined to a Qualified	raw up to 100% of your annuity's Accumulated I Care facility for at least 60 consecutive days cannot be confined at the time the contract is st one year after the Contract Date.								
Death Benefit ⁶	Greatest of (i) Accumulated Value with no s Guaranteed Contract Value or (iii) the Retur									
Enhanced Free Withdrawals (Plus only)	The free withdrawal amount is increased to as the first contract year. If no withdrawals a Accumulated Value is available for withdraw	are taken in a given year, up to 20% of the								
Return of Premium (Plus only)	After the fourth contract year, the Cash Sur the premium minus premium taxes (if appli Withdrawal Charges, Premium Bonus Vesti (if applicable) on those withdrawals.									
Annual Liquidity Rider Charge Rate (Plus only)	0.95% charge deducted from the Accumula (same duration as the Withdrawal Charge p following: (i) end of each contract year; (ii) v Date; (iv) upon surrender; (v) upon the date terminated during the Withdrawal Charge	period). The Charge is assessed upon the when a withdrawal is taken; (iii) on the Annuity of proof of death. The rider may not be								
Enhanced Annuitization ⁷ (Not Available in CA or FL) (Plus only)	After the seventh contract year, you may elect to surrender your contract and apply the Accumulated Value to one of five settlement options. No Withdrawal Charges, Premium Bonus Vesting Adjustments or Market Value Adjustments will apply upon election of this feature, provided one of the Settlement Options is elected and annuity payments commence. Please refer to the Certificate of Disclosure for specific settlement options.									

¹ Because the index applies a volatility control mechanism, the range of both the positive and negative performance of the index is limited.

² The Index features a performance control mechanism that limits its maximum growth potential within any given month. Consumers may therefore forgo part of the growth of the Index if it rises beyond this limit within a month.

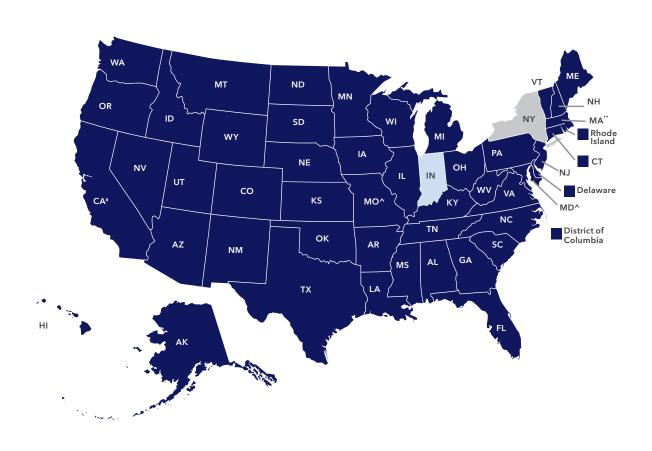
³ Under current tax law, the Internal Revenue Code already provides tax deferral to qualified contracts, such as IRAs, so there is no additional tax benefit obtained by funding a qualified contract with an annuity; consider the other benefits provided by an annuity, such as lifetime income and a Death Benefit.

⁴ Withdrawals prior to age 59½ may be subject to a 10% IRS penalty.

⁵Limitations, variations and exclusions apply. Please see the Certificate of Disclosure for more information.

⁶ After annuitization, payments will be consistent with the settlement option selected.

⁷ In MD, Performance Elite 10 allows Enhanced Annuitization after the sixth Contract Year.



State Availability



[^]No MVA in MD & MO

S&P 500® • The "S&P 500® and S&P 500 Daily Risk Control 2 8%™ Index TR (Total Return)" are products of S&P Dow Jones Indices LLC, a division of S&P Global, or its affiliates ("SPDJI") and has been licensed for use by Athene Annuity and Life Company. Standard & Poor's® and S&P® are registered trademarks of Standard & Poor's Financial Services LLC, a division of S&P Global ("S&P"); Dow Jones® is a registered trademark of Dow Jones Trademark Holdings LLC ("Dow Jones"); and these trademarks have been licensed for use by SPDJI and sublicensed for certain purposes by Athene Annuity and Life Company. It is not possible to invest directly in an index. Athene Annuity and Life Company's Products are not sponsored, endorsed, sold or promoted by SPDJI, Dow Jones, S&P, any of their respective affiliates (collectively, "S&P Dow Jones Indices"). S&P Dow Jones Indices do not make any representation or warranty, express or implied, to the owners of the Athene Annuity and Life Company's Products or any member of the public regarding the advisability of investing in securities generally or in Athene Annuity and Life Company's Products particularly or the ability of

^{**}Confinement Waiver not available in MA.

^{*}Confinement and Terminal Illness Waivers not available in CA.

the S&P 500® and S&P 500 Daily Risk Control 2 8%™ Index TR (Total Return) to track general market performance. Past performance of an index is not an indication or guarantee of future results. S&P Dow Jones Indices' only relationship to Athene Annuity and Life Company with respect to the S&P 500® and S&P 500 Daily Risk Control 2 8%™ Index TR (Total Return) is the licensing of the Index and certain trademarks, service marks and/or trade names of S&P Dow Jones Indices and/or its licensors. The S&P 500® and S&P 500 Daily Risk Control 2 8%™ Index TR (Total Return) are determined, composed and calculated by S&P Dow Jones Indices without regard to Athene Annuity and Life Company or the Athene Annuity and Life Company's Products. S&P Dow Jones Indices have no obligation to take the needs of Athene Annuity and Life Company or the owners of Athene Annuity and Life Company's Products. S&P Dow Jones Indices are not responsible for and have not participated in the determination of the prices, and amount of Athene Annuity and Life Company's Products or the timing of the issuance or sale of Athene Annuity and Life Company's Products or in the determination or calculation of the equation by which Athene Annuity and Life Company's Products are to be converted into cash, surrendered or redeemed, as the case may be. S&P Dow Jones Indices has no obligation or liability in connection with the administration, marketing or trading of Athene Annuity and Life Company's Products. There is no assurance that investment products based on the S&P 500® and S&P 500 Daily Risk Control 2 8%™ Index TR (Total Return) will accurately track index performance or provide positive investment returns. S&P Dow Jones Indices LLC is not an investment or tax advisor. A tax advisor should be consulted to evaluate the impact of any tax-exempt securities on portfolios and the tax consequences of making any particular investment decision. Inclusion of a security within an index is not a recommendation by S&P Dow Jones Indices to buy, sell, or hold such secur

NEITHER S&P DOW JONES INDICES NOR THIRD PARTY LICENSOR GUARANTEES THE ADEQUACY, ACCURACY, TIMELINESS AND/OR THE COMPLETENESS OF THE S&P 500® AND S&P 500 DAILY RISK CONTROL 2 8%™ INDEX TR (TOTAL RETURN) OR ANY DATA RELATED THERETO OR ANY COMMUNICATION, INCLUDING BUT NOT LIMITED TO, ORAL OR WRITTEN COMMUNICATION (INCLUDING ELECTRONIC COMMUNICATIONS) WITH RESPECT THERETO. S&P DOW JONES INDICES SHALL NOT BE SUBJECT TO ANY DAMAGES OR LIABILITY FOR ANY ERRORS, OMISSIONS, OR DELAYS THEREIN. S&P DOW JONES INDICES MAKES NO EXPRESS OR IMPLIED WARRANTIES, AND EXPRESSLY DISCLAIMS ALL WARRANTIES, OF MERCHANTABILITY OR FITNESS FOR A PARTICULAR PURPOSE OR USE OR AS TO RESULTS TO BE OBTAINED BY ATHENE ANNUITY AND LIFE COMPANY, OWNERS OF THE ATHENE ANNUITY AND LIFE COMPANY'S PRODUCTS, OR ANY OTHER PERSON OR ENTITY FROM THE USE OF THE S&P 500® AND S&P 500 DAILY RISK CONTROL 2 8%™ INDEX TR (TOTAL RETURN) OR WITH RESPECT TO ANY DATA RELATED THERETO. WITHOUT LIMITING ANY OF THE FOREGOING, IN NO EVENT WHATSOEVER SHALL S&P DOW JONES INDICES BE LIABLE FOR ANY INDIRECT, SPECIAL, INCIDENTAL, PUNITIVE, OR CONSEQUENTIAL DAMAGES INCLUDING BUT NOT LIMITED TO, LOSS OF PROFITS, TRADING LOSSES, LOST TIME OR GOODWILL, EVEN IF THEY HAVE BEEN ADVISED OF THE POSSIBILITY OF SUCH DAMAGES, WHETHER IN CONTRACT, TORT, STRICT LIABILITY, OR OTHERWISE. THERE ARE NO THIRD PARTY BENEFICIARIES OF ANY AGREEMENTS OR ARRANGEMENTS BETWEEN S&P DOW JONES INDICES AND ATHENE ANNUITY AND LIFE COMPANY, OTHER THAN THE LICENSORS OF S&P DOW JONES INDICES.

Nasdaq FC Index • Athene Annuity and Life Company's Product ("Product") is not sponsored, endorsed, sold or promoted by BofA Securities, Inc. or its affiliates ("BofAS"). BofAS has not passed on the legality or suitability of, or the accuracy or adequacy of descriptions and disclosures relating to, the Product, nor makes any representation or warranty, express or implied, to the owners of the Product or any member of the public regarding the Product or the advisability of purchasing the Product, particularly the ability of the NASDAQ FC Index ("Index") to track performance of any market or strategy. BofAS's only relationship to Athene Annuity and Life Company ("Licensee") is the licensing of certain trademarks and trade names and the Index or components thereof. The Index is determined, composed and calculated by BofAS without regard to the Licensee or the Product or its holders. BofAS has no obligation to take the needs of the Licensee or the holders of the Product into consideration in determining, composing or calculating the Index. BofAS is not responsible for and has not participated in the determination of the timing of, prices of, or quantities of the Product to be issued or in the determination or calculation of the equation by which the Product is to be priced, sold, or purchased, or redeemed. BofAS has no obligation or liability in connection with the administration or marketing of the Product.

BOFAS DOES NOT GUARANTEE THE ACCURACY AND/OR THE COMPLETENESS OF THE INDEX OR ANY DATA INCLUDED THEREIN AND BOFAS SHALL HAVE NO LIABILITY FOR ANY ERRORS, OMISSIONS, UNAVAILABILITY, OR INTERRUPTIONS THEREIN. BOFAS MAKES NO WARRANTY, EXPRESS OR IMPLIED, AS TO RESULTS TO BE OBTAINED BY LICENSEE, HOLDERS OF THE PRODUCT OR ANY OTHER PERSON OR ENTITY FROM THE USE OF THE INDEX OR ANY DATA INCLUDED THEREIN. BOFAS MAKES NO EXPRESS OR IMPLIED WARRANTIES AND EXPRESSLY DISCLAIMS ALL WARRANTIES OF MERCHANTABILITY OR FITNESS FOR A PARTICULAR PURPOSE OR USE, WITH RESPECT TO THE INDEX OR ANY DATA INCLUDED THEREIN. WITHOUT LIMITING ANY OF THE FOREGOING, IN NO EVENT SHALL BOFAS HAVE ANY LIABILITY FOR ANY SPECIAL, PUNITIVE, INDIRECT, INCIDENTAL, CONSEQUENTIAL DAMAGES, OR LOST PROFITS, EVEN IF NOTIFIED OF THE POSSIBILITY OF SUCH DAMAGES.

The Product is not sponsored, endorsed, sold or promoted by Nasdaq, Inc. or its affiliates (Nasdaq, with its affiliates, are referred to as the "Corporations"). The Corporations have not passed on the legality or suitability of, or the accuracy or adequacy of descriptions and disclosures relating to, the Product. The Corporations make no representation or warranty, express or implied to the owners of the Product or any member of the public regarding the advisability of investing in securities generally or in the Product particularly, or the ability of the NASDAQ-100 Index and NASDAQ FC Index to track general stock market performance. The Corporations' only relationship to BofA Securities, Inc. ("BofAS") is in the licensing of Nasdaq® and certain trade names of the Corporations and the use of the NASDAQ-100 Index which is determined, composed and calculated by Nasdaq without regard to BofAS or the Product. Nasdaq has no obligation to take the needs of BofAS or the owners of the Product into consideration in determining, composing or calculating the NASDAQ-100 Index. The Corporations are not responsible for and have not participated in the determination of the timing of, prices at, or quantities of the Product to be issued or in the determination or calculation of the equation by which the Product is to be converted into cash. The Corporations have no liability in connection with the administration, marketing or trading of the Product.

THE CORPORATIONS DO NOT GUARANTEE THE ACCURACY AND/OR UNINTERRUPTED CALCULATION OF THE NASDAQ-100 INDEX OR ANY DATA INCLUDED THEREIN. THE CORPORATIONS MAKE NO WARRANTY, EXPRESS OR IMPLIED, AS TO RESULTS TO BE OBTAINED BY BOFAS, OWNERS OF THE PRODUCT, OR ANY OTHER PERSON OR ENTITY FROM THE USE OF THE NASDAQ-100 INDEX AND NASDAQ FC INDEX OR ANY DATA INCLUDED THEREIN. THE CORPORATIONS MAKE NO EXPRESS OR IMPLIED WARRANTIES, AND EXPRESSLY DISCLAIM ALL WARRANTIES OF MERCHANTABILITY OR FITNESS FOR A PARTICULAR PURPOSE OR USE WITH RESPECT TO THE NASDAQ-100 INDEX AND NASDAQ FC INDEX OR ANY DATA INCLUDED THEREIN. WITHOUT LIMITING ANY OF THE FOREGOING, IN NO EVENT SHALL THE CORPORATIONS HAVE ANY LIABILITY FOR ANY LOST PROFITS OR SPECIAL, INCIDENTAL, PUNITIVE, INDIRECT, OR CONSEQUENTIAL DAMAGES, EVEN IF NOTIFIED OF THE POSSIBILITY OF SUCH DAMAGES.

BNP Paribas Multi Asset Diversified 5 Index • The BNP Paribas Multi Asset Diversified 5 Index (the "BNPP MAD 5 Index") is the exclusive property of BNP Paribas or one of its affiliates (BNP Paribas and its affiliates are hereinafter called "BNPP") and is determined, composed and calculated by BNPP. "BNPP", "BNPP", "BNPP", "BNPP Paribas", "BNPP MAD 5 Index" and "BNP Paribas Multi Asset Diversified 5 Index" (collectively, the "BNPP Marks") are trademarks or service marks of BNPP and have been licensed by Athene Annuity and Life Company (the "Company") for use in a fixed indexed annuity offered by the Company. The fixed indexed annuity is not, in whole or in part, sponsored,

structured, priced, endorsed, offered, sold, issued or promoted by BNPP or any of its affiliates, or any third party licensor of information to BNPP. BNPP's only relationship to the Company is the licensing of the BNPP MAD 5 Index and BNPP Marks for certain purposes. BNPP shall not have any liability with respect to a fixed indexed annuity in which an interest crediting option is based on the BNPP MAD 5 Index, and is not liable for any loss relating to the fixed indexed annuity, whether arising directly or indirectly from the use of the BNPP MAD 5 Index, its methodology, any BNPP Mark or otherwise.

In calculating the level of the BNPP MAD 5 Index, BNPP deducts a servicing cost of 0.50% per annum, calculated on a daily basis. In addition, the BNPP MAD 5 Index methodology embeds certain costs which cover among other things, rebalancing and replication costs. Such costs may vary over time with market conditions. These costs reduce the potential positive change in the BNPP MAD 5 Index and thus the amount of interest that will be credited to the fixed indexed annuity that includes the BNPP MAD 5 Index.

Al Powered US Equity Index • The Al Powered US Equity Index (the "AiPEX Index") is the exclusive property of EquBot Inc. ("EquBot") and administered, calculated, and published by Solactive AG. EquBot, AiPEX, and "Al Powered US Equity Index" (collectively, the "AiPEX Marks") are trademarks or service marks of EquBot and have been licensed by HSBC and sub-licensed by Athene Annuity and Life Company (the "Company") for use in a fixed indexed annuity offered by the Company. The fixed indexed annuity is not, in whole or in part, sponsored, structured, priced, endorsed, offered, sold, issued or promoted by EquBot or HSBC or any of their affiliates. EquBot and HSBC's only relationship to the Company is the licensing of the AiPEX Index and AiPEX Marks for certain purposes. EquBot and HSBC shall not have any liability with respect to a fixed indexed annuity in which an interest crediting option is based on the AiPEX Index and are not liable for any loss relating to the fixed indexed annuity, whether arising directly or indirectly from the use of the AiPEX Index, its methodology, any AiPEX Mark or otherwise. Neither EquBot nor HSBC has any obligation to take into consideration any of the needs of the Company or any of the owners, annuitants or beneficiaries of the fixed indexed annuity, in designing, calculating, administering or licensing the AiPEX Index.

NEITHER EQUBOT, HSBC, SOLACTIVE AG, OR THEIR SUPPLIERS GUARANTEES THE ACCURACY, ADEQUACY, TIMELINESS, COMPLETENESS OR AVAILABILITY OF THE AIPEX INDEX OR ANY COMPONENT THEREOF OR DATA INCLUDED THEREIN, OR THAT NO ERROR, OMISSION, DELAY OR INTERRUPTION WILL EXIST THEREIN. NEITHER HSBC NOR EQUBOT OR THEIR SUPPLIERS, MAKES ANY REPRESENTATION OR WARRANTY, AND EACH OF HSBC AND EQUBOT AND THEIR SUPPLIERS EXPRESSLY DISCLAIMS ALL REPRESENTATIONS AND WARRANTIES, EXPRESS OR IMPLIED, INCLUDING, WITHOUT LIMITATION, THOSE REGARDING (I) MERCHANTABILITY OR FITNESS FOR A PARTICULAR PURPOSE OR USE, OR (II) THE ADVISABILITY OF ANY PERSON INVESTING IN THE FIXED INDEXED ANNUITY.

No purchaser, seller or holder of the fixed indexed annuity, or any other person or entity, should use or refer to any AiPEX Mark or other EquBot trade name to sponsor, endorse, market or promote the fixed indexed annuity without a license from EquBot and HSBC. Under no circumstances may any person or entity claim any affiliation or association with EquBot or HSBC without the prior written permission of EquBot or HSBC.

In calculating the performance of the AiPEX Index, EquBot deducts a servicing cost of 0.50% per annum, calculated on a daily basis. Such costs may vary over time with market conditions. These costs reduce the potential positive change in the AiPEX Index and thus the amount of interest that will be credited to the fixed indexed annuity option based on the AiPEX Index.

The volatility control applied by EquBot may reduce the potential positive or negative change in the AiPEX Index and thus the amount of interest that will be credited to the fixed indexed annuity option that is based on the AiPEX Index.

Nothing provided herein should be construed as HSBC or EquBot or their suppliers providing tax, legal, or investment advice nor is HSBC or its suppliers recommending engaging in any investment strategy or transaction.

Guarantees based on the financial strength and claims-paying ability of the issuing company.

Athene Performance Elite [GEN (09/15) NB, GEN10 (04/14), TBS15 (09/12)] Athene Performance Elite Plus [BONUS (04/17)] and Enhanced Liquidity Rider [ICC15 PEPR (11/14)] or state variations are issued by Athene Annuity and Life Company, West Des Moines, IA. Product features, limitations and availability vary; see the Certificate of Disclosure for details. Products not available in all states.

This material is a general description intended for general public use. Athene Annuity and Life Company (61689), headquartered in West Des Moines, Iowa, and issuing annuities in 49 states (excluding NY) and D.C., and Athene Annuity & Life Assurance Company of New York (68039), headquartered in Pearl River, New York, and issuing annuities in New York, are not undertaking to provide investment advice for any individual or in any individual situation, and therefore nothing in this should be read as investment advice. Please reach out to your financial professional if you have any questions about Athene products or their features.

The term "financial professional" is not intended to imply engagement in an advisory business with compensation unrelated to sales. Financial professionals will be paid a commission on the sale of an Athene annuity.

ATHENE ANNUITIES ARE PRODUCTS OF THE INSURANCE INDUSTRY AND NOT GUARANTEED BY ANY BANK NOR INSURED BY FDIC OR NCUA/NCUSIF. MAY LOSE VALUE. NO BANK/CREDIT UNION GUARANTEE. NOT A DEPOSIT. NOT INSURED BY ANY FEDERAL GOVERNMENT AGENCY. MAY ONLY BE OFFERED BY A LICENSED INSURANCE AGENT.

This insert must be accompanied by the applicable product brochure and Certificate of Disclosure which provide more detailed product information including all charges or limitations as well as definitions of capitalized terms.

For use in AK, AL, AR, AZ, CA, CO, CT, DC, DE, FL, GA, HI, IA, ID, IL, IN, KS, KY, LA, MA, MD, ME, MI, MN, MO, MS, MT, NC, ND, NE, NH, NJ, NM, NV, OH, OK, OR, PA, RI, SC, SD, TN, TX, UT, VA, VT, WA, WI, WV and WY.